







## **Process description**

# Nomination of schedules in Germany

Version	4.4
Publication date:	10/01/2022
Applicable from:	04/01/2023
Author	AG FPM
Status	Entwurf

Version:4.3 Page 1 of 107

### **Contents**

1.	Introduction	7
2.	Involved roles, areas, objects and definitions	8
2.	Roles, areas and objects	
2.2	Definitions and abbreviations	8
_		4.0
3.	Framework conditions and basics	
	Transactions that cross scheduling area boders (external schedule)	
	1 "One balance group model"	
	2 Additional nomination procedures (N:M/1:1)	
	3 Matching process	
	4 Comparison of business types A03 and A06	
	Transactions within scheduling areas (internal schedule)	
	1 Transactions between two balance groups within a scheduling area	
٠	2 Forecast schedules for the production and consumption of energy within a balance	
	group and Redispatch-Activities	
	2.2.1 Forecast production	
	2.2.2 Forecast Consumption	
2.4	2.2.3 Forecast Redispatch	
	Matching rules	
	1 Special regulations	
	2 Day-ahead process	
-	3. Intraday process	
	4 Day after schedule message process	
	3.4.1 Urgent Call	
3.	ntraday changes	
	Principle of automatic scheduling area matching process	
	2 Intraday schedule nomination	
	4.2.1 Schedule nomination in the day-ahead matching process phase	
	4.2.2 Schedule message in the intraday process phase	
	3.4.2.2.1 General information	
	3.4.2.2.2 Gate Closure Time	
	3.4.2.2.3 Fault tolerant schedule assumption	
	3.4.2.2.4 Matching: Confirmation/anomaly report	
	4.2.3 Recommended frequency of schedule changes	
		_
4.	The data exchange process in the German market model	29
4.	Overview: Schedule processing in Germany	
4.2	Transmission of the schedule file	30
4	1 Use case: Transmission of the schedule	30
4	2 Sequence diagram: Transmission of the schedule file	31
4	3 Activities diagram: Transmission of the schedule file	
	2.3.1 Acknowledgement message and formal check	33
	2.3.2 Verification of the data (anomaly and confirmation report)	34
	4.2.3.2.1 Scheduling area internal schedules	35
	4.2.3.2.2 Scheduling area external schedules	36
	4.2.3.2.2.1 Day-ahead process	36
	4.2.3.2.2.2 Intraday process	36
	2.3.3 Confirmation Report	36

4.2.3.3.1 Intermediate Confirmation Report	37
4.2.3.3.1.1 Responses in an Intermediate Confirmation Report (iCNF)	38
4.2.3.3.2 Day-Ahead Confirmation Report	
4.2.3.3.2.1 Responses in a Day-Ahead Confirmation Report (dCNF)	39
4.2.3.3.3 Final Confirmation Report	
4.2.3.3.3.1 Responses in a final confirmation report (fCNF)	40
4.2.3.3.4 Use of imposed and modified TimeSeries in an ESS confirmation report	40
4.2.3.3.4.1 Imposed TimeSeries	40
4.2.3.3.4.2 Confirmed TimeSeries with a "modified" status	40
4.2.4 Data format of the schedule message	41
4.3 Transmission of the status request	
4.3.1 Use case: Transmission of the status request	42
4.3.2 Sequence diagram: Transmission of the status request	42
4.3.3 Activities diagram: Transmission of the status request	
4.3.4 Data format of the status request	44
5. List of references	
5.1 Legislative texts and contracts	
5.2 Documents on all data formats	
5.3 ESS 2.3 data format	
5.4 CIM data format	46
Anneadin Alles of the ECO data formate	47
Appendix A Use of the ESS data formats	
Appendix A.1 Sebadula Massaga	
Appendix A.1.1 Schedule Message	
Appendix A.1.1.1 Message Header  Appendix A.1.1.2 ScheduleTimeSeries	
Appendix A.1.1.2 Schedule rime Series	
Appendix A.1.1.4 Interval Level	
Appendix A.1.2 Acknowledgement Message	
Appendix A.1.2.1 Message Header	
Appendix A.1.2.2 Time Series Rejection	
Appendix A.1.2.3 Time Genes Rejection	
Appendix A.1.3 Anomaly Report	
Appendix A.1.3.1 Message Header	
Appendix A.1.3.2 Times Series Anomaly	
Appendix A.1.3.3 Period	
Appendix A.1.3.4 Interval	
Appendix A.1.4 Confirmation Report	
Appendix A.1.4.1 Message Header	
Appendix A.1.4.2 Time Series Confirmation	
Appendix A.1.4.3 Imposed TimeSeries	58
Appendix A.1.4.4 Period	
Appendix A.1.4.5 Interval	59
Appendix A.2 CIM / IEC data format 62325-451	60
Appendix A.2.1 Differences to the ESS 2.3 data format	60
Appendix A.2.2 Schedule Message [62325-451-2:2014]	
Appendix A.2.2.1 Message Header	
Appendix A.2.2.2 ScheduleTimeSeries	
Appendix A.2.2.3 Period Level	64
Appendix A.2.2.4 Point Level [formerly: Interval]	64

Appendix A.2.3 Acknowledgement Document [62325-451-1:2013]	
Appendix A.2.3.1 Acknowledement_MarketDocument	
Appendix A.2.3.2 Time Series	67
Appendix A.2.3.3 Time_Period	
Appendix A.2.4 Acknowledgement Document – Technical ACK	69
Appendix A.2.4.1 Message Header	69
Appendix A.2.5 Anomaly Report [62325-451-2:2014]	71
Appendix A.2.5.1 AnomalyReport_ MarketDocument	
Appendix A.2.5.2 Original Market Document	72
Appendix A.2.5.3 Anomaly_TimeSeries	
Appendix A.2.5.4 Series_Period	
Appendix A.2.5.5 Point	
Appendix A.2.6 Confirmation Report [62325-451-2:2014]	
Appendix A.2.6.1 Confirmation_MarketDocument	
Appendix A.2.6.2 Confirmed TimeSeries	
Appendix A.2.6.3 Imposed TimeSeries	
Appendix A.2.6.4 Series Period	
Appendix A.2.6.5 Point	
Appendix A.3 Status Request	
Appendix A.3.1 Status Request 1.0	
Appendix A.3.1.1 Message Header	
Appendix A.3.2 CIM Status Request [62325-451-5:2015]	
Appendix A.3.2.1 Message Header	
Appendix A.3.2.2 Attribute Instance Component	
Appendix A.4 Specifications for all data formats	
Appendix A.4.1 General information	
Appendix A.4.1.1 Netting	
Appendix A.4.1.2 Scope of information for changes	
Appendix A.4.1.3 Cancelling time series	
Appendix A.4.1.4 Schedule messages at international borders	
Appendix A.4.1.5 File naming convention	
Appendix A.4.2 Indication of time series	
Appendix A.4.3 Versioning schedule messages and TimeSeries	84
Appendix B Naming conventions	
Appendix B.1 File name	
Appendix B.1.1 Schedule messages from BRPs	
Appendix B.1.2 TSO responses	
Appendix B.2 TimeSeries Identification	87
Appendix C Connections to international scheduling areas	
Appendix D Special features of schedule messages at international borders	
Appendix E Schedule processing at auctioned borders	
Appendix E.1 Schedule processing at the German/Belgium border	
Appendix E.2 Schedule processing at the German/French border	
Appendix E.3 Schedule processing at the German/Dutch border	
Appendix E.4 Schedule processing at the German/Austria border	
Appendix E.5 Schedule processing at the German/Swiss boarder	97
Appendix F Basic structure of the ESS data format	
Appendix G Responses in the acknowledgement report	102

Process	description	Nomination	of	schedules	in	Germany
Entwurf						

Appendix G.1 List of responses in the Acknowledgement Report of a Schedule Message.  Appendix G.2 List of responses in the Acknowledgement Report of Status-Request	

Version:4.3 Page 5 of 107

### **List of figures**

Figure 2-1: Illustration of 1:N nomination	
Figure 2-2: Illustration of a "one balance group model"	
Figure 2-3: Illustration of N:M nomination	
Figure 2-4: Illustration of 1:1 nomination	
Figure 3-1: Types of transactions	13
Figure 3-2: External schedules within Germany or national borders	14
Figure 3-3: External schedules using the "one balance group model"	14
Figure 3-4: External schedules using the N:M nomination	15
Figure 3-5: External schedules using the 1:1 nomination	15
Figure 3-6: Transactions between balance groups within a scheduling area	19
Figure 3-7: Forecast production within a scheduling area	20
Figure 3-8: Forecast consumption within a scheduling area	20
Figure 3-9: Redispatch forecast within a scheduling area	21
Figure 4-1: Use case diagram of schedule processing in Germany	29
Figure 4-2: Use case diagram of the transmission of the schedule file	30
Figure 4-3: Sequence diagram of the transmission of the schedule file	
Figure 4-4: Definitions of the deadlines for schedule submission	
Figure 4-5: Activities diagram for the acknowledgement message and formal check	33
Figure 4-6: Activities diagram of the responses after data verification	34
Figure 4-7: Activities diagram of the intermediate confirmation report in the day-ahead	
intraday process phase	37
Figure 4-8: Responses in an intermediate confirmation report	
Figure 4-9: Activities diagram of the Day-Ahead Confirmation Report	
Figure 4-10: Responses in a day-ahead confirmation report	
Figure 4-11: Activities diagram of the final confirmation report	39
Figure 4-12: Responses in a final confirmation report	40
Figure 4-13: Use case diagram for the transmission of the status request	
Figure 4-14: Sequence diagram for the transmission of the status request	
Figure 4-15: Activities diagram of the status request	
Figure A-1: ESS 2.3 schedule message: Information model	47
Figure A-2: ESS 2.3 acknowledgement message: Information model	51
Figure A-3: ESS 2.3 anomaly report: Information model	
Figure A-4: ESS 2.3 confirmation report: Information model	56
Figure A-5: Schedule message: Information model	
Figure A-6: Differences between the schedule message Header in both File Types	61
Figure A-7: Differences between the TimeSeries Header in both File Types	63
Figure A-8: Acknowledgement document: Information model	66
Figure A-9: Acknowledgement document: Information model	69
Figure A-10: Anomaly report: Information model	
Figure A-11: Confirmation report: Information model	74
Figure A-12: Status Request 1.0: Information model	
Figure A-13: CIM status request: Assembly model	81
Figure A-14: Period of validity of a schedule in UTC time format	84
Figure A-15: Example for the assignment of version numbers	
Figure C-1: Connections to international scheduling areas	
Figure E-1: Sequential data exchange process for a daily auction	
Figure F-1: ESS schedule message: "Message Header"	
Figure F-2: ESS schedule message: "TimeSeries Header"	
Figure F-3: ESS schedule message: "Period Level"	
Figure F-4: ESS schedule message: "Interval Level"	

Version:4.3 Page 6 of 107

### 1. Introduction

Following the successful implementation of the "ESS" (**ENTSO-E S**cheduling **S**ystem) schedule format [4] in 2003, various changes and developments occured as a result of increasing requirements.

The "one balance group model" is used to transmit schedules for the TSOs within Germany to ensure simple and clear schedule coordination between the TSOs. In derogation of this, the 1:N or N:M nomination model is used at some international borders (see Appendix D).

Version:4.3 Page 7 of 107

### 2. Involved roles, areas, objects and definitions

### 2.1 Roles, areas and objects

Roles, areas and objects are based on the definitions of the BDEW application guide "Rollenmodell für die Marktkommunikation im deutschen Energiemarkt" (see [5]).

Parties involved in the process: BRP, TSO

Objects: Balance group

Areas: Scheduling area

### 2.2 Definitions and abbreviations

Term	Description		
1:N nomination	A balance group (BG) can nominate schedules with different balance groups (BG) in another scheduling areas. The balance group in the other scheduling area may only nominate schedules with this balance group. See Figure 2-1.	BG Y  BG V  BG V  BG W  Figure 2-1: Illustration of 1:N nomination	
1BK nomination	In a "one balance group model", the balance responsible party (BRP) on both sides of the border shall be identical, see Figure 2-2. For example: Within Germany	BG X  BG Y  BG Y  BG Y  BG Z  BG Z  Figure 2-2: Illustration of a "one balance group model"	
Accepted time series	A time series gets the "Accepted" status, if it was included in a schedule file, which was confirmed in an acknowledgement (ACK) with the reason code "A01" (message fully accepted). It is used by the TSO for further coordination.  Balance group, balance groups		
BRP	Balance responsible party; see ENTSO-E Harmonized Electricity Market Role Model [4]		
CAS (Control Area Schedule)	A CAS file is exchanged between two TSOs to reconcile the control area balance of both TSOs. The file contains all schedules between the two scheduling areas (e.g. TransnetBW and Amprion).		

Version:4.3 Page 8 of 107

Term	Description	
COT ( <u>C</u> ut <u>o</u> ff <u>t</u> ime)	In case of differences after the GCT, the BRP can correct the schedule message up to the COT.	
Data verification	Data verifications involve checks that are required for the data of corresponding market participants.	
Formal check	Formal checks include all checks for which no data of other market participants or other data types are required.	
GCT ( <u>G</u> ate <u>c</u> losure <u>t</u> ime)	Schedules have to be sent by the BRP until this time for each process phase. The matching process between scheduling areas starts at the GCT.	
Confirmed time series	For a BG, a time series is considered confirmed (= relevant for billing) when this time series has been sent by the TSO in a confirmation report. Within the confirmation report, this time series can be transmitted unchanged, as a "Confirmed TimeSeries (TS)", as an "Imposed TS" or as a "Modified TS". Confirmed time series are relevant for billing process. Confirmed external schedules additionally lead to an energy exchange with other scheduling areas. External schedules are automatically or manually confirmed as the result of a CAS check (comparison between the external schedules of the two involved TSO).	
In Area	External schedule: Scheduling area to which the energy is to be delivered.	
	Schedule within a scheduling area: The scheduling area for which this schedule was submitted shall be entered here. The information in the "Out Area" and "In Area" fields shall be identical.	
In Party	Balance group to which the energy is to be delivered.	
Intraday change	An intraday change is any schedule change that is received by the relevant TSO after the GCT Day-Ahead and which is not within the day after process.	
	The time of receipt (receipt stamp) of the file in the relevant TSO's schedule system applies for the lead times specified in the StromNZV (see [1] Section 5(2) and (4)) and all other checks based thereon - not the send or creation date of this file by the sender.	
Correction cycle	The matching process between scheduling areas starts at the GCT and ends at the COT. The period between these two points in time is referred to as the correction cycle.	
	For example, if anomalies are identified after the GCT for the day-ahead process, especially for external schedules, the TSO may ask the relevant market participants to correct their schedules and transmit this prior to the COT.	

Version:4.3 Page 9 of 107

Message version  Change identification: Version of the submitted schedule. The version number starts at 1 for every schedule day and is incremented for every change, separated by data columns (TimeSeries). (Also refer to Appendix A.4.3)  Minimum rule  If, after the expiration of the latest submission deadline (COT a time series, a difference to the corresponding time series is	e- ) for
,	5
identified, the further processing is based on the minimum of both time series for every fifteen minutes.  See the following example:	
Schedule mes- sage Minimum rule	
Out Area A A A	
In Area B B	
Out Party BG1 BG1 BG1	
In Party BG2 BG2	
Notifying BG1 BG party 22	
TSÓ A B 🖒	
1 1	
2 2 2	
0 5 0	
5     6       9     8	

Version:4.3 Page 10 of 107

Term	Description			
N:M nomination	Every balance group in a scheduling area may nominate schedules with any other balance group located in another scheduling area (see Figure 2-3).  For example:  DE/CZ or DE/PL border	BG Y BG V BG V BG W Figure 2-3: Illustration of N:M nomination		
Out Area	External schedule: Scheduling area from which the energy is to be procured.  Schedule within a scheduling area: The scheduling area for which this schedule was submitted shall be entered here. The information in the "Out Area" and "In Area" fields shall be identical.			
Out Party	Balance group from which the energy is to be procured.			
Receiver Identifica- tion	Identification of the receiver			
Schedule Time Interval	Start and end time of the schedule in UTC format			
Sender Identifica- tion	Identification of the sender			
TS-ID (TimeSeries	Unique designation of a time se	ries within a schedule message.		
Identification)	The TS-ID may be comprised of a maximum of 35 characters [A-Z, a-z, 0-9]			
UTC (Universal Time	Coordinated universal time			
<u>C</u> oordinated)	The times indicated by all countries relate to this time.			
	Corresponds to GMT (Greenwich Mean Time).			
	The UTC is continuous and does not switch between summer and winter time.  CET (Central European Time) or CEST (Central European Summer Time) applies in Germany.  CEST is two hours behind UTC (UTC + 2h), while CET is one hour behind UTC (UTC + 1h).  [Source: BET Fachwörterbuch, <a href="http://www.bet.de/Lexikon/Begriffe/utc.htm">http://www.bet.de/Lexikon/Begriffe/utc.htm</a> ]			

Version:4.3 Page 11 of 107

Term	Description	
UTC time format	See standard: ISO 8601; for the [6] and [8] apply.	ESS, the formats described in
1:1 nomination	A balance group can nominate schedules with exactly one other balance group in the other scheduling area. The balance group in the other scheduling area may only exchange schedule messages with this balance group (see Figure 2-4).  For example: DE/DK border	BG Y BG V  BG V  BG W  Figure 2-4: Illustration of 1:1 nomination

Version:4.3 Page 12 of 107

### 3. Framework conditions and basics

In Germany, any number of balance groups may exchange energy with each other (see Figure 3-1).

The resulting transactions can be split into two types: transactions within scheduling areas (internal schedules) and transactions that cross a border of a scheduling area (external schedules). Both types are also divided into subgroups (see Table 3-1).

The TSOs are notified of all of these transactions via "schedules".

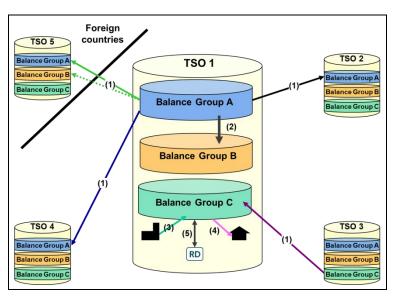


Figure 3-1: Types of transactions

Only the netted position of the transactions between the balance groups is to be indicated in the schedules.

A)	External
(1)	External schedules on borders within Germany and external schedules on national
	borders
B)	Internal
(2)	Internal schedules between balance groups within a scheduling area
(3)	Forecast production (FC-PROD)
(4)	Forecast consumption (FC-CONS)
(5)	Forecast Redispatch (FC-RD)

Table 3-1: Types of transactions

The scheduling process uses roles described in the ENTSO-EENTSO-E Harmonized Electricity Market Role Model (HRM) (see [4]).

Each BRP has to use the HRM Role "Balance Responsible Party". It is not relevant which roles the BRP uses in sub processes.

For the scheduling process, the BRP has to send only one scheduling file including a summary of all his trades for one delivery day. The schedule data must be balanced, every quarter of an hour.

(Exceptions for intraday schedules are possible in accordance with the balancing contract for electricity.)

There is no differentiation in the schedule data regarding the activity of different roles of the same party.

Version:4.3 Page 13 of 107

### 3.1 Transactions that cross scheduling area boders (external schedule)

In case of external schedules, the balance groups in both scheduling areas shall be specified as such as that they can be clearly identified by the TSO of the target or source scheduling area and the schedule can be clearly assigned to the balance groups.

In this case, the affected transactions for every scheduling area shall be reconcilable and comprehensible for both TSOs.

Figure 3-2 shows an extract of an external schedule within Germany, from balance group A from the scheduling area of TSO1 to balance group A in the scheduling area of TSO4.

Appendix C and Appendix D provide an overview of the connections between the four German TSOs to the international TSOs.

# Foreign countries Balance Group A Balance Group C Balance Group B Balance Group B Balance Group B Balance Group B Balance Group C

Figure 3-2: External schedules within Germany or national borders

### 3.1.1 "One balance group model"

The "one balance group model" allows a BRP to nominate between the balance groups with the same name in both scheduling areas (Figure 3-3).

Errors should be easily identified, as only one responsible party notifies both TSO about the relevant schedules.

For example, this model is used between all German scheduling areas.

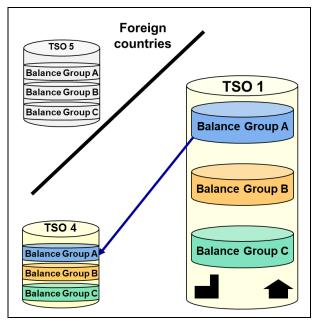


Figure 3-3: External schedules using the "one balance group model"

Version:4.3 Page 14 of 107

### 3.1.2 Additional nomination procedures (N:M/1:1)

At certain national borders (see Appendix D) it is possible to nominate external schedules between two balance groups with different names.

Figure 3-4 shows an extract of N:M external schedules for balance group A and B from the scheduling area of TSO1 with balance groups A, B and C in the scheduling area of TSO5.

The N:M nomination procedure allows a market participant to nominate a schedule directly with another market participant in a different scheduling area. However, if a market participant has a balance group on both sides of a scheduling area border, it remains possible for this market participant to also execute external schedules using its own balance group and subsequently distribute the energy within the receiving scheduling area.

The N:M or 1:1 nomination procedure permits different combinations in the header of an external schedule.

The following rules apply for these combinations:

- The sender shall have a valid grid access authorisation (e.g. balancing contract for electricity) in the receiving scheduling area.
- If the "In Area" corresponds to the EIC of the scheduling area of the receiving TSO, the EIC of the sending balance group shall be entered in the "In Party" field.
- If the "Out Area" corresponds to the EIC of the scheduling area of the receiving TSO, the EIC of the sending balance group shall be entered in the "Out Party" field.
- The header information of a time series must only be present once in a schedule.
- The Out Party may also be identical to the In Party (corresponds to the "one" balance group model)
- Formal checks for balancing as well as the version check remain unaffected.

Also refer to the two examples below:

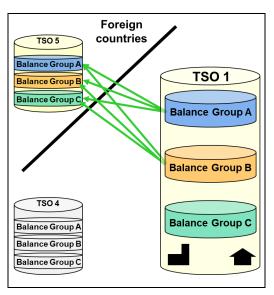


Figure 3-4: External schedules using the N:M nomination

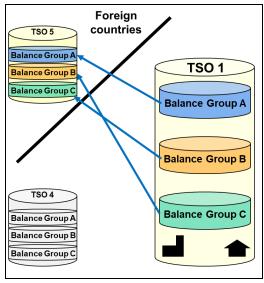
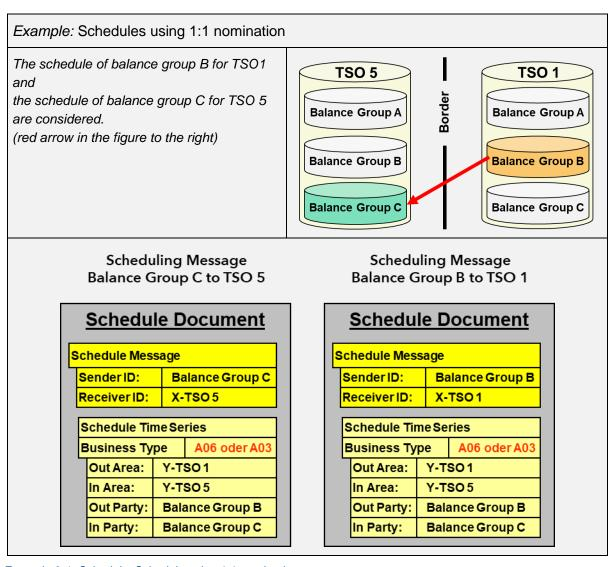


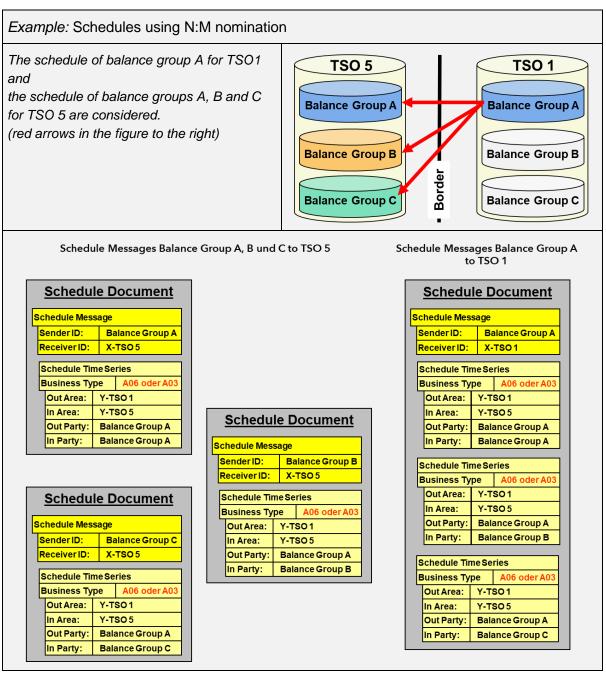
Figure 3-5: External schedules using the 1:1 nomination

Version:4.3 Page 15 of 107



Example 3-1: SchedulesSchedule using 1:1 nomination

Version:4.3 Page 16 of 107



Example 3-2: SchedulesSchedule using N:M nomination

Version:4.3 Page 17 of 107

### 3.1.3 Matching process

For the matching process between two TSOs, the individual time series of the balance groups from the neighbouring TSO's counter-CAS are checked.

The matching process involves the comparison of the time series with the same header information.

The relevant header information is:

- Business Type (A03 or A06)
- In Area
- Out Area
- In Party
- Out Party

If Business Type A03 is used, the two following elements shall also be indicated:

- Capacity Contract Type
- Capacity Agreement Identification

The matching rules for the individual time series remain unchanged in this case.

### 3.1.4 Comparison of business types A03 and A06

In the ESS, an external time series can be labelled with different business types depending on the agreed rules for the border.

The specification of the business type indicates whether a capacity contract type and a capacity agreement identification needs to be indicated. These two values are generally issued by an auction office for explicit auctions.

Business Type	Description
A03	External time series with the use of capacity rights (using capacity contract type and capacity agreement identification)
	Formal checks (see chapter 4.2.3.1) verify whether these elements are present. If not, the relevant schedule message is rejected.
A06	External time series without the use of capacity rights (capacity contract type and capacity agreement identification will not be used)
	In this case, the capacity contract type and capacity agreement identification shall not be indicated.

Table 3-2: Business Type

Version:4.3 Page 18 of 107

### 3.2 Transactions within scheduling areas (internal schedule)

### 3.2.1 Transactions between two balance groups within a scheduling area

Within a scheduling area, schedule transactions between all approved balance groups in the relevant scheduling area are possible.

The schedule shall always be sent by both involved balance groups.

Figure 3-6 shows an extract of the schedule of BG A.

BG B shall send a corresponding schedule that contains a counter-schedule with identical values.

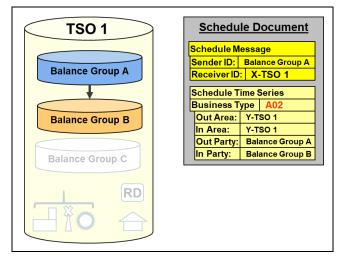


Figure 3-6: Transactions between balance groups within a scheduling area

# 3.2.2 Forecast schedules for the production and consumption of energy within a balance group and Redispatch-Activities

According to the StromNZV [1] and the balancing contract for electricity [2] the market participants are obliged to send a complete portfolio with each schedule nomination.

If physical feed-ins or extractions are assigned to the balance group, the BRP shall additionally nominate forecast schedules, without netting the production and consumption forecasts. For balance groups where the BRP does not submit schedules, the forecasts have to be submitted for the assigned balance group for which scheduling does take place.

Valid from the go-live of the redispatch process (Redispatch 2.0):

If a System Operator (SO) procures energy for a redispatch-activity according to the Redispatch Prognosis Model (German: "Prognosemodell"), the SO has to ensure that this energy equals the expected compensation work and delivers the redispatch prognosis time series (FC-RD) accordingly.

The submitted consumption, production and redispatch forecasts and the relevant schedules for billing enable the TSO to verify the whole portfolio of the BRP. <sup>1</sup>

In case of an update of the consumption or production forecasts during the Day after process, the amount of energy for consumption or production has to be declared which was expected in the quarter hour before delivery.

Version:4.3 Page 19 of 107

\_

<sup>&</sup>lt;sup>1</sup> The balance of a schedule file is checked for each balancing group, not across several balancing groups. Within the Redispatch Prognosis Model, the System Operator declares the amount of curtailment. The exact amount of curtailment will be set in the accounting process (Deficiency work transfer time series, German: "Ausfallarbeitsüberführungszeitreihe")

### 3.2.2.1 Forecast production

To submit Forecast production, the business type "A01" has to be used (see Figure 3-7).

The EIC 11XFC-PROD----E shall be entered as the "Out Party".

The EIC of the own balance group shall be entered as the "In Party".

This field shall not be left empty.

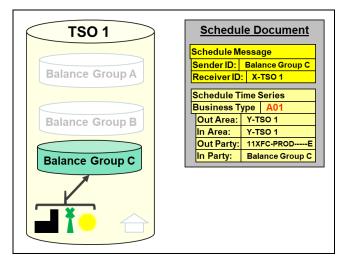


Figure 3-7: Forecast production within a scheduling area

### 3.2.2.2 Forecast consumption

To submit Forecast consumption, the business type "A04" has to be used (see Figure 3-8).

The EIC 11XFC-CONS----0 shall be entered as the "In Party".

The EIC of the own balance group shall be entered as the "Out Party".

This field shall not be left empty.

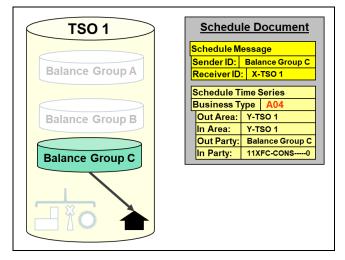


Figure 3-8: Forecast consumption within a scheduling area

Version:4.3 Page 20 of 107

### 3.2.2.3 Forecast Redispatch

To submit a redispatch forecast, the business type "A85" has to be used (see Figure 3-9).

The EIC 11YD-1111-0001-7 shall be entered as "In Party" or "Out Party".

Depending on the direction of the redispatch (increase/reduction), the EIC of the own balance group shall be entered as "Out Party" or "In Party".

This field shall not be left empty.

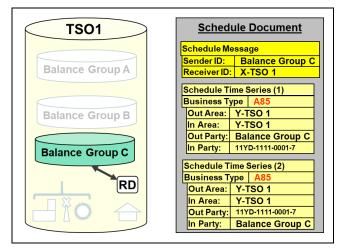


Figure 3-9: Redispatch forecast within a scheduling area

Positive and / or negative redispatch forecasts are possible.

- Is there only a positive <u>or</u> a negative redispatch forecast for a schedule day, it is not
  necessary to send a corresponding redispatch forecast in the other direction with zero
  values.
- Is there a positive and a negative redispatch forecast for the same schedule day, the BRP has to send two redispatch forecast time series with netted values.

Version:4.3 Page 21 of 107

### 3.3 Matching rules

- 1. The matching rules specified in this chapter apply for schedules within Germany.
- 2. The conditions defined in Appendix D apply for international schedules.

### 3.3.1 Special regulations

In case of anomalies with special balance groups (such as power exchanges, the German Renewable Energy Act (EEG) and system service balance groups of the TSO), the values of these special balance groups are taken for billing purposes.

These special rules apply for all of the following processes.

### 3.3.2 Day-ahead process

After the expiration of the day-ahead GCT, the TSOs match the schedules between the German scheduling areas.

The BRP's are subsequently informed about errors and shall submit a corrected schedule message by 3:30 PM (the Cut Off Time) (also refer to [1] Section 5 (1)).

In the case of congested scheduling area borders, validations of the external schedules against capacity rights are also possible before the GCT, depending on the auction rules.

If it is determined that market participants have registered different values for external schedules or different notifications are present after the <u>correction cycle</u>, these are adjusted by the TSO accordingly.

- o The minimum rule is applied.
- If a corresponding notification does not exist for an external schedule, the missing notification is interpreted as a zero-time series when applying the minimum rule. The relevant time series is therefore set to zero for both balance groups.
- Exception: Special rules in accordance with chapter 3.3.1

After completing the correction cycle, the TSO sends a "DayAhead Confirmation Report" with message type A09 [Finalised Schedules] to every BRP that has sent a schedule for the schedule day.

### 3.3.2.1 Rejecting of schedule messages by exceeding declared limits

The balancing contract for electricity [2] authorized the TSO to reject schedule messages which exceed twice the amount declared in Annex 1.1 [of the balancing contract for electricity] in several hours and which lead to an imbalance of the balance group. See [2] Annex 3, Number 1.3 Paragraph 3.

In this case, the TSO has the obligation to inform the BRP via e-Mail about the significant breach of the declared limits and to give him the opportunity to announce a corrected schedule message within a period of 1 hour.

The related scheduling process is the following:

Version:4.3 Page 22 of 107

If the received schedule message exceeds the declared limits as described above, the schedule message will be rejected.

The sender will receive a negative ACK with the following Reason Codes:

- A02 Message fully rejected
- A59 Not compliant with local market rules
   With a hint of the deadline in the Reason Text:

"Im Rahmen der heutigen Fahrplananmeldung haben wir Fahrpläne für Ihren Bilanzkreis erhalten, welche die in Anlage 1.1 deklarierten Maximalwerte in mehreren Stunden überschreiten. Sie haben ab Zugang dieser Nachricht 1 Stunde Zeit, die Fahrplananmeldung zu korrigieren. Der Zeitpunkt 15:30 Uhr darf nicht überschritten werden."

A59 - Not compliant with local market rules:
 With a hint which type of limit has been breached in the Reason Text

### 3.3.3 Intraday process

Intraday schedules between German scheduling areas are matched between the TSOs every 15 minutes. If an anomaly exists, the involved market participants have time until GCT to correct this. For more information on the GCT and COT lead times see Appendix D.

If an anomaly still exists at GCT = COT, the last confirmed version of the schedule message applies. This also applies, if the corresponding schedule contains zeros or is missing. This excludes the special rules under chapter 3.3.1.

### 3.3.4 Day after schedule message process

For schedules within a scheduling area, day after schedule modifications are only possible until the deadlines specified in the balance group contract.

If an anomaly exists, the involved market participants have time until COT to correct this. If an anomaly still exists at COT, the last confirmed version of the schedule message applies. This also applies, if the corresponding schedule contains zeros or is missing.

This excludes the special rules under chapter 3.3.1.

### 3.3.4.1 Urgent Call

The Urgent Call allows the TSO to receive the final schedules earlier than usual in case of a suspected fraud.

In case of a suspected fraud, the TSO has the obligation to minimize potential damage and the impact on system security.

Urgent Call key points are the following:

Version:4.3 Page 23 of 107

- The information about an Urgent Call will be send latest at 04:00 p.m. for all days where the Gate of the post scheduling is still open.
- An Urgent Call will be sent to suspected and unsuspected balance responsible parties (BRP).
- The BRP has to send the final schedules latest at 10:00 a.m. on the next day.
- The actual schedule at 10:00 a.m. on the next day is used for the billing.
- Schedules, which are received later than 10:00 a.m. on the next day, are rejected.
- A BRP has to check everyday until 04:00 p.m. if he is affected by an Urgent Call. If yes, he has to send adjusted schedules until 10:00 a.m. until the next day.
- Twice a year, the TSOs are allowed to arrange an Urgent Call for test purposes.

If a BRP is affected by an Urgent Call, corrected schedules need to be sent by 10:00 a.m. the next day for all balance groups (EIC) the BRP is responsible for. Here, two cases are possible:

- The BRP has changes in his schedules or his portfolio
   The newest schedules for all balance groups of the BRP need to be sent.
- The BRP has no changes in his schedules or his portfolio.
   The latest schedules for all balance groups should be sent again. Alternatively, the same schedules with a higher Version number can be sent without changing any values.

### 3.4 Intraday changes

The statements in this chapter exclusively relate to external schedule changes within Germany, unless otherwise described.

The very short lead times for intraday changes that apply in Germany necessitate an automated matching process between the TSOs.

Bilateral agreements are implemented at international borders, as the legislation and market rules of the participating countries differ (for example, see Appendix D).

### 3.4.1 Principle of automatic scheduling area matching process

Immediately after every quarter of an hour, all of the intraday schedules received up to the relevant GCT are automatically matched between the German TSOs. After every matching, the result is communicated via intermediate confirmation report (CNF) and, if anomalies are identified (only related to the quarter hour periods for which the intraday deadline (GCT=COT) has not yet been reached), by an additional anomaly report (ANO) to the affected BRP.

Version:4.3 Page 24 of 107

### 3.4.2 Intraday schedule nomination

The statements in this chapter exclusively relate to external schedule changes within Germany, unless otherwise described. Divergent rules at international borders with congestion management are specified in Appendix D.

The format of the BRP's schedule messages within the intraday process does not differ from the one for the day-ahead process. The schedule messages shall always contain all the schedules for the relevant day.

The intraday schedule message can be divided into two different process phases, each with different characteristics. Additional conditions exist for these process phases. These are described in the following chapters.

### 3.4.2.1 Schedule nomination in the day-ahead matching process phase

Schedule messages within the GCT of the day-ahead phase (D-1 2:30 PM) and the starting time of the intraday phase (D-1 6:00 PM) are processed for the following day by the receiving TSO at the starting point of the intraday phase.

The BRP is only issued an informal confirmation of receipt in the form of a text file.

If the file contains formal errors, a negative acknowledgement report (ACK, with reason code A02: "Message fully rejected") is immediately sent to the affected BRP.

If the file contains no formal errors, a positive acknowledgement report (ACK, with reason code A01: "Message fully accepted") is immediately sent to the affected BRP.

CNF and ANO, which the BRP receives during this day-ahead matching phase or which the BRP has requested via a status request, are generally based on the last accepted schedule messages.

Within this correction cycle schedules can be accepted manually by the TSO's. This step is communicated to the BRP by sending an ACK.

### 3.4.2.2 Schedule message in the intraday process phase

At the start of the intraday phase (D-1 6:00 PM), the latest message of a respective balance group that has not been processed yet, (receipt confirmed at the time of receipt by a text file) will be used for the first intraday matching process by the TSO. After processing, the TSO transmits an ACK to the BRP.

### 3.4.2.2.1 General information

A schedule message can be sent at any time during the intraday process phase. The TSO carries out a formal check and replies via ACK.

Please note that the last accepted schedule before every GCT is matched between the TSOs. The BRP shall therefore ensure, that identical schedules are available to both TSOs at GCT!

Version:4.3 Page 25 of 107

### Recommendation:

- To minimise the risk of mismatches in the matching process between the TSOs, intraday changes should not be sent during the first five minutes of each quarter of an hour.
- Only one schedule per quarter of an hour.
- Ensure receipt of the ACK from the relevant TSO's.

### 3.4.2.2.2 Gate Closure Time

The GCT is the latest time at which a file with changes in external schedules must have been received by the relevant TSO. It is determined by the lead time for the period for which a change is supposed to happen (with regard to the most-recent schedule message submitted to the TSO and accepted with ACK). Deviating lead times, which arise due to foreign regulations, are specified in Appendix D.

### 3.4.2.2.3 Fault tolerant schedule assumption

Schedule messages with changes in external schedules within Germany, which are received by the TSO after the GCT, will still be accepted by the scheduling systems when this version of the process description comes into effect, but only values after the next valid GCT will be stored and used by the TSO.

The result of this "error-tolerant acceptance" of schedules is communicated as follows:

The ACK provides a response with the following reason codes:

- Message Level:
  - A01 Message fully accepted
  - A03 Message contains errors at the TimeSeries level
- Time Series Level:
  - o A57 Deadline limit exceeded /Gate not open
  - A21 TimeSeries accepted with specific time interval errors
    - with the reason text:
      - "Time series has exceeded the lead time for the relevant time interval. Only the values for which the relevant lead time has not yet expired were accepted. See interval level."
- Interval Level:
  - o A42 Quantity inconsistency

If modified time series from the "error-tolerant acceptance" are part of the CNF, the structure or content of the file will be as follows:

- Message Level:
  - A07 Schedule partially accepted
- Time Series Level:

Version:4.3 Page 26 of 107

- A63 TimeSeries modified
- Interval Level:
  - o A43 Quantity increased

or

A44 - Quantity decreased

### For example:

External schedule change between two German scheduling areas for the current day, first change in the intraday schedule for the quarter hour between 2:00 PM and 2:15 PM as well as changes for additional quarter hour periods during the day.

→ GCT = 1:45 PM

If this schedule is received by the TSO after 1:45 PM, only the changes that respect the relevant GCT at the time of receipt will be accepted.

E.g. receipt of the schedule at 1:52 PM: Only Changes for intervals from 2:15 PM are accepted and processed by the TSO.

Receipt of the schedule at 2:32 PM: Only changes for intervals from 3:00 PM are accepted and processed by the TSO.

### 3.4.2.2.4 Matching: Confirmation/anomaly report

The TSOs' matching process starts after every GCT. This takes a maximum of 5 minutes. The result of the matching process is transmitted to the affected BRPs in the form of complete CNF/ANO reports.

In the event of inconsistencies in the schedules, a distinction must be made between the following scenarios:

- GCT has not yet been reached:
  - The differences are identified as part of the matching process. In the case of congested borders, the schedules are additionally validated against a capacity right and modified, if necessary, in accordance with the auction rules. As part of the complete CNF/ANO report, the BRP is notified of the identified anomalies in the ANO report. The BRP has the option (depending on the auction rules) of sending a correction of the change to one or both TSOs.
- Gate closure time exceeded:

All values changed by the BRP in the inconsistent schedule are overwritten (modified) with the previously valid values of the schedule and confirmed. In the case of congested borders, different matching rules apply and the schedules are additionally validated against a capacity right and modified, if necessary, in accordance with the auction rules. The BRP receives a complete CNF/ANO report from the TSO. The modified schedule is part of the CNF report and the modified values are marked as such (also refer to the information on the topic of "modified and imposed TimeSeries" in chapter 4.2.3.3.4). The ANO report may list other identified inconsistencies, which relate to other schedules and

Version:4.3 Page 27 of 107

which can still be corrected at a later date in line with the market rules. The current matching cycle is therefore completed for the relevant BRP.

If the BRP requests a change to the modified schedule for quarters of an hour where the GCT has not yet been reached, a new version of the schedule needs to be submitted to both TSO.

In the event of disrupted inter-TSO communication, the complete CNF/ANO reports are sent to the BRP after the expiration of the 5-minute deadline based on the matching status reached until that point in time. In this state, the TSO will continue the matching via manual intervention, whereby the achieved result will also be communicated to the BRP by sending of complete CNF/ANO reports.

### 3.4.2.3 Recommended frequency of schedule changes

The overly frequent sending of schedule messages can lead to unwanted matching results between the TSOs due to versioning and timing conflicts with the consequence that the market participant may be faced with additional imbalance costs.

### Recommendation:

Only one schedule message should be sent each quarter of an hour per balance group and delivery day. An adequate lead time prior to the fifteen-minute GCT should also be ensured, e.g. 5 minutes prior to the quarter hour changeover.

In addition, the number of schedules that can be transmitted is limited by ESS versioning as only a 3-digit number is allowed. Therefore, version 999 is the highest possible value.

Version:4.3 Page 28 of 107

### 4. The data exchange process in the German market model

The data exchange process, as described in the ESS Implementation Guide (see [6] for data format ESS 2.3, or [8] for ESS CIM), describes the fundamental and mandatory processes based on which the data exchange for processing energy exchanges must be organised in the individual countries.

The ESS Implementation Guide permits several alternatives for executing the individual process steps. In addition, the market models in the countries can specify the execution of process steps.

As a result, the process mapping described in the ESS must also be specified and detailed for the German market model.

### 4.1 Overview: Schedule processing in Germany

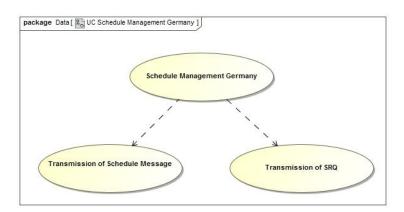


Figure 4-1: Use case diagram of schedule processing in Germany

Use case	Roles involved	Deadline for the initial ex- change
Transmission of the schedule	BRP, TSO	Pursuant to Appendix D
Transmission of SRQ	BRP, TSO	

Table 4-1: Deadline overview

Version:4.3 Page 29 of 107

### 4.2 Transmission of the schedule file

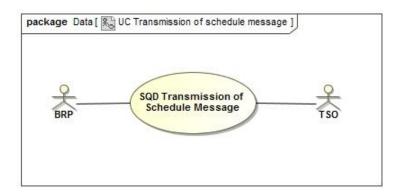


Figure 4-2: Use case diagram of the transmission of the schedule file

### 4.2.1 Use case: Transmission of the schedule

Use case name	Transmission of the schedule
Process objective	The BRP has successfully transmitted the schedule file to the TSO.
	The TSO has sent an ACK to the BRP.
	The TSO has informed the BRP of the current status of their notification as part of an ANO and/or CNF, where applicable.
Description of the use case	The BRP transmits a schedule file to the TSO.
Roles	BRP
	• TSO
Precondition	A valid balancing contract for electricity exists
	All the necessary master data have been exchanged
Post-condition in case of success	The notified schedules are used in the subsequent processes.
Post-condition in case of error	The schedules must be re-transmitted.
Errors	- XML file faulty
	- File contains formal errors
Additional requirements	-

Table 4-2: Use case description of the transmission of the schedule file

Version:4.3 Page 30 of 107

### 4.2.2 Sequence diagram: Transmission of the schedule file

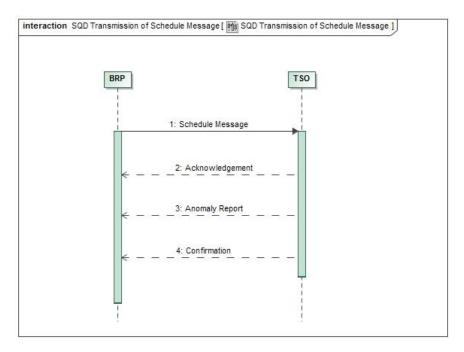


Figure 4-3: Sequence diagram of the transmission of the schedule file

No.	Action	Deadline	Note/remark
1	Send the schedule	Pursuant to Appendix D	
2	Send the ACK	Immediately	
3	Send the ANO	Immediately	Not sent in all cases, see activity diagram.
4	Send the CNF	Immediately	Not sent in all cases, see activity diagram.

Table 4-3: Sequence diagram description of the transmission of the schedule file

With regard to the processing of schedule messages within Germany for a delivery day D, a distinction must be made between the following process phases:

<u>Day-ahead</u> :	Previous month until D-1, 2:30 PM
Day-ahead matching:	D-1, 2:30 PM until D-1 3:30 PM: The characteristics are described in chapter 3.4.2.1.
Intraday:	D-1, 6:00 PM until GCT of the relevant delivery time: The start time for the automated intraday matching process is generally D-1, 6:00 PM. The TSO can delay this starting time to a later time in exceptional cases.
Day after schedule change:	From the relevant intraday COT until the deadlines specified in the balancing contract for electricity.

Table 4-4: Process phases in schedule management

Version:4.3 Page 31 of 107

As a result, both the current, as well as the following day are in the intraday phase between 6:00 PM and midnight.

Figure 4-4 provides a corresponding overview.

Different deadlines may exist with regard to the processing of international schedule messages. These are listed in Appendix D.

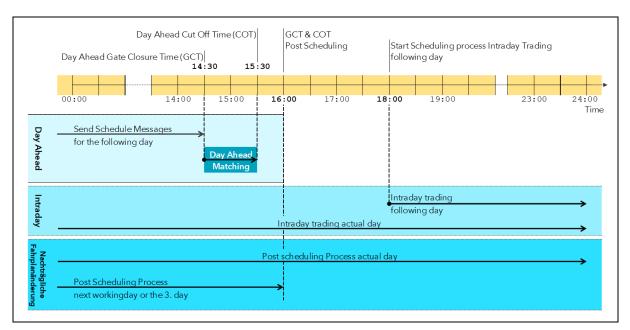


Figure 4-4: Definitions of the deadlines for schedule submission

Version:4.3 Page 32 of 107

### 4.2.3 Activities diagram: Transmission of the schedule file

### 4.2.3.1 Acknowledgement message and formal check

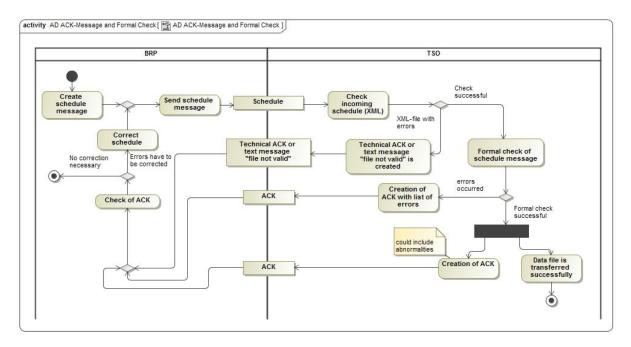


Figure 4-5: Activities diagram for the acknowledgement message and formal check

Upon receipt of the schedule message by a TSO, various checks (see figure above) are triggered.

First, a check takes place to confirm whether the sent message is an XML file. This is followed by a check to confirm whether the file corresponds to the expected XML schema.

If this is not the case, a distinction is made between the following:

- If, despite the errors, it is possible to extract the sender ID from the file, a corresponding
  informal text message [for schedule in ESS 2.3] or a technical ACK [for schedule in ESS
  CIM] is sent to communicate the rejection.
- If it is not possible to extract the sender ID, no response will be sent.

The erroneous schedule message is not processed any further.

The sender can subsequently send another corrected schedule message with the same message version.

If the schedule message corresponds to a valid XML configuration, the formal check of the data is performed.

As a result of the formal checks, an ACK with one of the following codes is sent to the sender:

Flawless formal check:

In the event of a flawless result, reason code "A01" (message fully accepted) is returned. The data has then been stored in the database. If necessary, indications and inconsistencies identified as part of the checks, which do not automatically lead to the rejection of the schedule message, are included.

Version:4.3 Page 33 of 107

• Formal check with errors:

However, if significant errors occurred during the formal check, the entire message is rejected with reason code "A02" (message fully rejected). In addition, a list of identified errors is given in the acknowledgement message.

The acknowledgement message is the recipient's confirmation of receipt for a dispatched schedule message, i.e. the sender can only assume that the schedules have been received by the receiving TSO after receipt of this message.

A positive acknowledgement message as a result of the formal check only contains the statement

- that the data of the transmitted schedule message was formally correct and has been accepted.
- and a list of ¼ h periods where the schedules are not in balance.

ESS reports (ACK, ANO, CNF) are always only sent to the communication addresses registered as master data.

### 4.2.3.2 Verification of the data (anomaly and confirmation report)

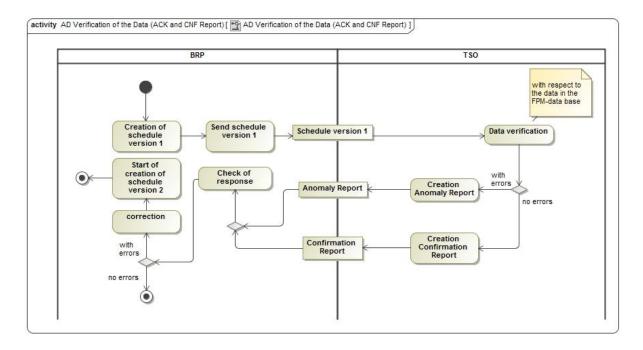


Figure 4-6: Activities diagram of the responses after data verification

After passing through the receiving process (data receipt and formal check), the schedule message received from the relevant BRP is checked for content.

I.e. after completing the receiving process, a check takes place to confirm whether, for example,

- schedules of other balance groups on the indicated internal scheduling area transactions (corresponding data),
- or rights documents from auction processes exist.

Version:4.3 Page 34 of 107

In this case, the conformity of the data is checked and a confirmation report and, if necessary, an anomaly report must be returned according to the result.

If corresponding schedules exist, the responses are always sent to both BRPs.

The results are processed as follows:

### Data verification without errors:

If no anomalies are identified, the relevant time series is returned in the confirmation report.

If no corresponding data exists in the day-ahead process, the BRP receives a confirmation report with message header, referring to the transmitted schedule message, but without time series.

### Data verification with errors:

If anomalies are identified, a confirmation report as well as an anomaly report is sent to both affected BRPs. Both files contain all identified errors at the time of the report creation as well as the BRPs' flawless time series.

For example, an error may be:

### Value or time anomaly:

Balance group A has reported a transaction with balance group B for the period between 9:00 AM and 10:00 AM, while balance group B has reported the same transaction, but for the period between 10:00 AM and 11:00 AM.

### Missing counter-message:

One of the two BRPs has reported a transaction between balance groups A and B, but the other has not. If no corresponding data on different time series exist in the day-ahead process, the BRP receives an anomaly report with the differences and a confirmation report without time series. I.e. the confirmation report only contains the message header with a reference to the sent schedule message and no time series.

### Missing time series:

If a scheduling area internal time series is not reported to the BRP in the confirmation report or in the anomaly report in the day-ahead process, i.e. until 2:30 PM of the previous day, this will indicate that the TSO has not yet received a schedule message from the corresponding BRP.

The TSO can only unequivocally determine whether a corresponding time series is missing in the day-ahead process upon reaching the gate closure time (2:30 PM).

If a corresponding BRP has not submitted a schedule message, according to the market rules, this is only an error from 2:30 PM onwards and will only be reported as an error to both BRPs in an anomaly report at this time.

### 4.2.3.2.1 Scheduling area internal schedules

For scheduling area internal schedules, a check is only possible after the receipt of the data from the corresponding balance group.

Version:4.3 Page 35 of 107

### 4.2.3.2.2 Scheduling area external schedules

External schedules can only be fully checked after the gate closing time, as counter-notifications from both TSOs are required for this purpose. These are initially exchanged immediately after the relevant GCT.

A distinction between two cases must be made for the external schedules.

### 4.2.3.2.2.1 Day-ahead process

In the day-ahead process, external schedules can only be checked after the day-ahead gate closing time (2:30 PM).

The TSOs exchange the relevant data at the start of the day-ahead matching process. The BRP is informed of the result of the matching process. See chapter 4.2.3.2.

### 4.2.3.2.2.2 Intraday process

The procedure for the intraday matching process is described in chapter 3.4.2.2. The result of the intraday matching process is communicated to the BRP. See chapter 4.2.3.2.

### 4.2.3.3 Confirmation Report

The confirmation report either provides information on the current (intermediate CNF/iCNF) status, the status after the completion of the day-ahead process (day-ahead CNF/dCNF) or the final (final CNF/fCNF) status of a BRP's portfolio.

A CNF is automatically sent after:

- Resolution of an anomaly
- Completion of the day-ahead process
- Completion of the day after schedule message process
- Registration of a schedule for which a consistent, corresponding registration exists
- Upon request (status request), if confirmed time series exist

The time of generation is indicated in the report in the "Message Date and Time" field.

Version:4.3 Page 36 of 107

# 4.2.3.3.1 Intermediate Confirmation Report

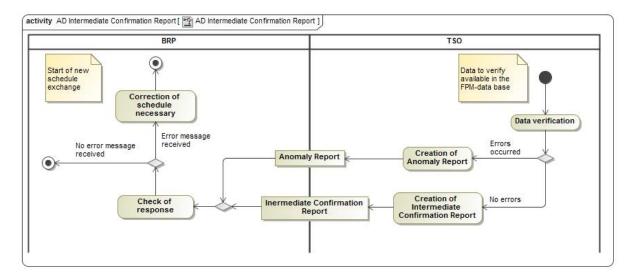


Figure 4-7: Activities diagram of the intermediate confirmation report in the day-ahead or intraday process phase

The iCNF represents the (intermediate status) at the time indicated in the "Message Date and Time":

- The iCNF does not necessarily relate to the BRP's entire portfolio. Individual inconsistencies or schedules not transmitted by the counterparty may be missing in the intermediate CNF report; if necessary, they are transmitted to the BRP in a separate ANO report indicating the specific error.
  - In the day-ahead phase, schedules that have only been received from one side are not transmitted to the BRP in the CNF or in the ANO report.
- The intermediate CNF report can contain modified or imposed time series.

The workflow is presented in Figure 4-7.

Version:4.3 Page 37 of 107

# 4.2.3.3.1.1 Responses in an Intermediate Confirmation Report (iCNF)

Figure 4-8 shows the responses in an intermediate confirmation report.

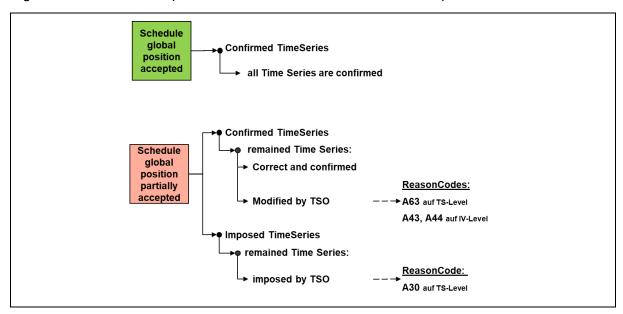


Figure 4-8: Responses in an intermediate confirmation report

If an iCNF report has the A06 status (schedule global position accepted), all of the BRP's schedules are correct.

However, if an iCNF report has the A07 status (schedule global position partially accepted), time series have been modified or imposed by the TSO pursuant to the market rules.

# 4.2.3.3.2 Day-Ahead Confirmation Report

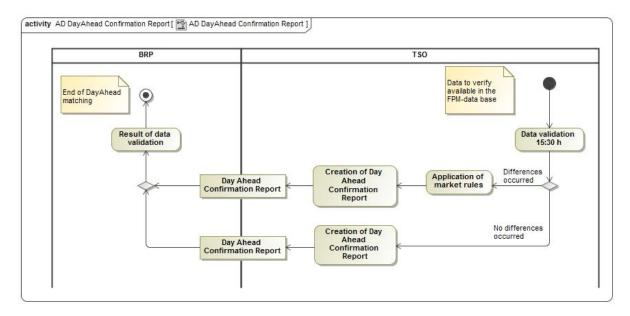


Figure 4-9: Activities diagram of the Day-Ahead Confirmation Report

After completing the day-ahead correction cycle, the TSO sends a "day-ahead Confirmation Report" to every BRP who has sent a schedule for the schedule day.

Version:4.3 Page 38 of 107

The day-ahead confirmation report is sent after complete processing by the TSO, incl.

- the rejection of schedules
- and the resolution of anomalies in line with the market rules. See chapter 3.3.2.

# 4.2.3.3.2.1 Responses in a Day-Ahead Confirmation Report (dCNF)

Figure 4-10 shows the responses in a day-ahead confirmation report.

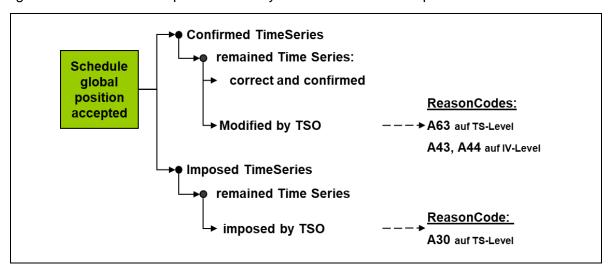


Figure 4-10: Responses in a day-ahead confirmation report

# 4.2.3.3.3 Final Confirmation Report

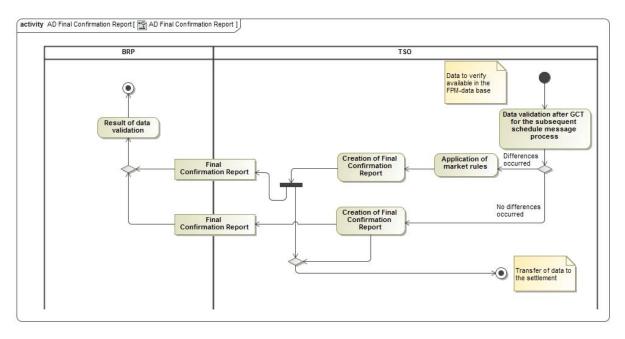


Figure 4-11: Activities diagram of the final confirmation report

The final confirmation report is sent after final processing by the TSO at the deadlines specified in the balancing contract for electricity 0.

The report contains the data that will be used for settlement.

Version:4.3 Page 39 of 107

# 4.2.3.3.3.1 Responses in a final confirmation report (fCNF)

Figure 4-12 shows the responses in a final confirmation report.

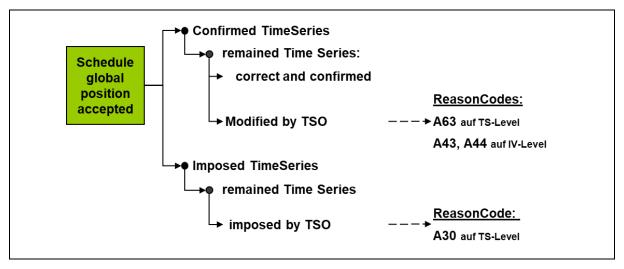


Figure 4-12: Responses in a final confirmation report

# 4.2.3.3.4 Use of imposed and modified TimeSeries in an ESS confirmation report

Time series can be returned to a market participant as confirmed or imposed in an ESS confirmation report. The following rules are defined for the German market model:

# 4.2.3.3.4.1 Imposed TimeSeries

A time series that is added to the BRP's portfolio by the TSO and which has not previously been reported for this day by the BRP is considered as an imposed time series.

- 1. The TimeSeries Identification (TS-ID) or mRID is generated by the TSO, as no time series with this constellation has previously been reported by the BRP. The TS-ID created by the TSO and used for this time series is therefore referred to as the imposed TS-ID.
- 2. The confirmed message version is used as the version number for the Imposed TimeSeries.
- 3. In the case the BRP has not transmitted an accepted schedule message to the TSO for the relevant day, the version number 1 will be used for the Imposed TimeSeries. The confirmed message ID and confirmed message version elements will not be transmitted in the confirmation report.
- 4. The BRP may overwrite an imposed TS-ID assigned by the TSO with his own TS-ID as a one-off measure in the event of a revised schedule message for the relevant day, which the BRP shall then use for all subsequent updates to this schedule.

# 4.2.3.3.4.2 Confirmed TimeSeries with a "modified" status

If the TSO modifies values in a time series that has been sent by the BRP, this is a confirmed time series with a "modified" status.

Version:4.3 Page 40 of 107

- 1. The last accepted TimeSeries version transmitted by the BRP is used as the version number.
- 2. The modified schedule is identified with corresponding reason codes at the TimeSeries level as well as the interval level in the confirmation report.

# 4.2.4 Data format of the schedule message

The TSOs accept a schedule message in the ETSO ESS 2.3 format [6] or in the CIM format [8].

Guidelines how to fill in the data in the respective formats can be found in Appendix A.1 and Appendix A.3.2 of this process description.

# 4.3 Transmission of the status request

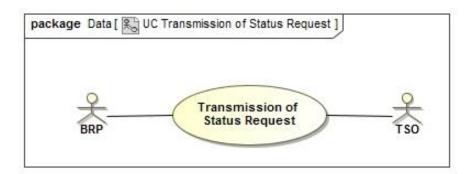


Figure 4-13: Use case diagram for the transmission of the status request

Version:4.3 Page 41 of 107

# 4.3.1 Use case: Transmission of the status request

Use case name	Transmission of the status request
Process objective	The BRP has successfully transmitted a status request (SRQ) to the TSO.
	The TSO has sent the BRP the current status of their notification as part of an ACK or ANO and/or CNF.
Description of the use case	The BRP transmits an SRQ to the TSO.
Roles	• BRP
	• TSO
Precondition	A valid balancing contract for electricity exists.
	All the necessary master data have been exchanged.
Post-condition in case of success	The BRP is aware of the current status of their schedule application with the TSO.
Post-condition in case of error	-
Errors	-
Additional requirements	-

Table 4-5: Use case description for the transmission of the status request

# 4.3.2 Sequence diagram: Transmission of the status request

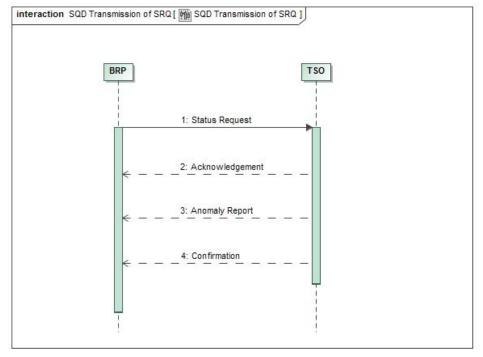


Figure 4-14: Sequence diagram for the transmission of the status request

Version:4.3 Page 42 of 107

No.	Action	Deadline	Note/remark
1	Send the SRQ	-	
2	Send the ACK	Immediately	Not sent in all cases, see activities diagram
3	Send the ANO	Immediately	Not sent in all cases, see activities diagram
4	Send the CNF	Immediately	Not sent in all cases, see activities diagram

Table 4-6: Sequence diagram description for the transmission of the status request

# 4.3.3 Activities diagram: Transmission of the status request

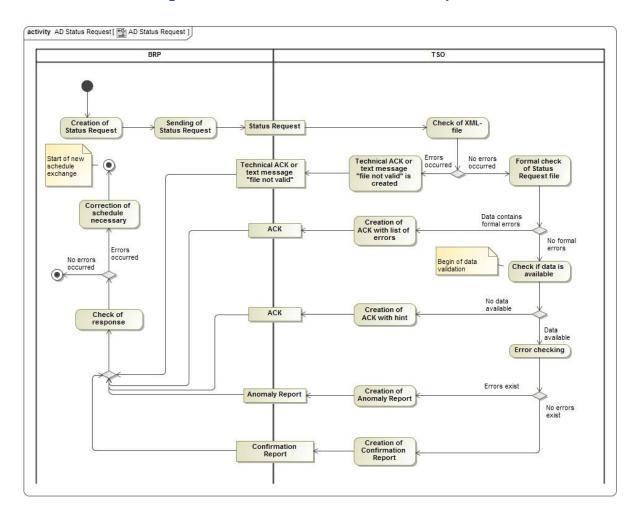


Figure 4-15: Activities diagram of the status request

A "status request" offers to BRPs the possibility to check their data for a certain schedule day.

Upon receiving a status request, a check first takes place to confirm whether the file corresponds to the expected XML schema (as described in chapter 4.2.3.1 of this process description).

If this is not the case, a distinction is made between the following:

Version:4.3 Page 43 of 107

- a. If, despite the errors, it is possible to extract the sender ID from the file, a corresponding informal text message [SRQ 1.0] or a technical ACK [SRQ CIM] is sent to communicate the rejection.
- b. If it is not possible to extract the sender ID, no response will be sent.

The erroneous status request is not processed any further.

Following the successful reception check, a data verification is performed for the BG indicated in the status request, as detailed in chapter 4.2.3.2 of this process description.

The responses are sent to the BRP's communication address(es) stored in the system.

The responses are based on the data that exist and were processed at the time of receipt of the status request by the TSO.

Depending on the time of receipt of the status request, either an intermediate confirmation report and, where applicable, an anomaly report or a final confirmation report are sent.

The final confirmation report is only sent if the TSO has already sent a final confirmation report for the relevant BRP and the schedule day.

In the event that the TSO does not have any data available for the requested schedule day, an acknowledgement message with reason code B08 [Data not yet available] is returned. For example, this situation can occur if a schedule message and an SRQ are sent at the same time.

#### Recommendation:

Only one SRQ should be sent within a fifteen-minute period per balance group and delivery day.

# 4.3.4 Data format of the status request

The status request must be sent in the ETSO Status Request 1.0 format [7] or in the CIM format [10].

Guidelines how to fill in the data in the respective formats can be found in Appendix A.3.1 and Appendix A.3.2 of this process description.

Version:4.3 Page 44 of 107

# 5. List of references

Reference is made to the following documents in this process description:

# 5.1 Legislative texts and contracts

- [1] Verordnung über den Zugang zu Elektrizitätsversorgungsnetzen; (Stromnetzzugangsverordnung StromNZV) from 29/07/2005, (last amended by Art. 1 V from 19/12/2017 I 3988), https://www.bmwi.de/Redaktion/DE/Artikel/Service/aenderung-stromnzv.html
- [2] Bilanzkreisvertrag Strom über die Führung von Bilanzkreisen https://www.bundesnetzagentur.de/DE/Service-Funktionen/Beschlusskammern/1\_GZ/BK6-GZ/2018/BK6-18-061/BK6-18-061\_Standardbilanzkreisvertrag\_01\_08\_2020.pdf?\_\_blob=publicationFile&v=4

## 5.2 Documents on all data formats

- [3] ENTSO-E General Code Lists for Data Interchange, as amended https://www.entsoe.eu/publications/electronic-data-interchange-edi-library/Pages/de-fault.aspx
- [4] The Harmonized Electricity Market Role Model (HRM), as amended; ENTSO-E; https://www.entsoe.eu/digital/cim/role-models/
- [5] Rollenmodell für die Marktkommunikation im deutschen Energiemarkt, as amended https://www.bdew.de/service/anwendungshilfen/rollenmodell-fuer-die-marktkommunikation-im-deutschen-energiemarkt/

## 5.3 ESS 2.3 data format

- [6] ETSO Scheduling System (ESS); Implementation Guide, Version 2 Release 3, 29/04/2003, https://www.entsoe.eu/Documents/EDI/Library/cim\_based/archive/ESS%20V4R1%20and%20older.zip
- [7] ETSO Status Request; Implementation Guide, Version 1 Release 1, 21/10/2003, https://www.entsoe.eu/Documents/EDI/Library/cim\_based/archive/ESRD\_StatusRequest\_v3r0\_and\_older.zip

Version:4.3 Page 45 of 107

#### **5.4 CIM data format**

- [8] Framework for energy market communications Part 451-2: Scheduling business process and contextual model for CIM European market; IEC 62325-451-2:2014;
- [9] Framework for energy market communications Part 451-1: Acknowledgement business process and contextual model for CIM European market; IEC 62325-451-1:2017;
- [10] Framework for energy market communications Part 451-5: Problem statement and status request business processes, contextual and assembly models for European market; IEC 62325-451-5:2015;
- [11] XSD and schema files:

The XSD schema files on the CIM data formats are published on the ENTSO-E website. https://www.entsoe.eu/publications/electronic-data-interchange-edi-library/

Version:4.3 Page 46 of 107

# Appendix A Use of the ESS data formats

The TSOs essentially respond to incoming messages in the response formats of the relevant format family.

In the German market system, schedules can be exchanged in the following formats:

- ENTSO-E ESS 2.3
   See number [6] in the list of references
- CIM/IEC 62325-451-2
   See number [8] in the list of references

Both formats are currently offered in parallel. From the TSOs' perspective, the target format is CIM.

The format family cannot be changed during a schedule day.

# Appendix A.1 ESS 2.3 data format

If a schedule message is sent in the ESS 2.3 data format, the TSOs will also respond with messages in the ESS 2.3 data format.

# **Appendix A.1.1 Schedule Message**

A BRP schedule message shall contain all the data (TimeSeries) for a delivery day. The following indications shall be made in the schedule message:

# Appendix A.1.1.1 Message Header

#### a. Message Identification:

Freely selectable by the balance group within the scope of the specifications pursuant to [6] (see p. 36, chapter 4.3.1). The message identification ensures that the schedule message(s) is/are clearly defined by the balance group for the TSO for a delivery day. This means that a unique message identification shall be assigned per calendar day, schedule type and sender/receiver tuple.

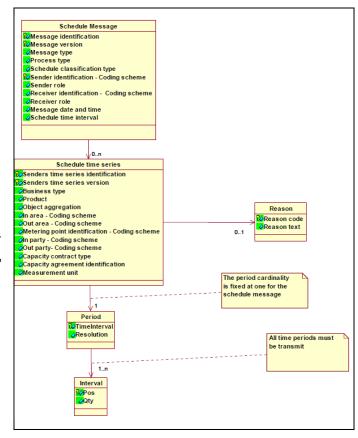


Figure A-1: ESS 2.3 schedule message: Information model

Version:4.3 Page 47 of 107

# b. Message Version/Time Series Version:

Versioning shall take place pursuant to the specifications in Appendix A.4.3 of this document.

# c. Message Type:

"A01" shall be used for the schedule message.

# d. Process Type:

For schedule messages, the code "A17" [Schedule Day] shall be used for all process phases (day-ahead, intraday and day after schedule changes).

#### e. Schedule Classification Type:

"A01" shall be used for the schedule message.

# f. Sender Identification - Coding Scheme:

The "coding scheme" indicated in [6] is restricted to the value "A01", so only the EIC identifier is permissible and available for use for the sender.

#### g. Sender Role:

For the balance group, as the sender of the schedule message, the code "A08" [Balance responsible party] shall be indicated pursuant to [6] and [3].

# Receiver Identification - Coding Scheme:

The "coding scheme" indicated in [3] is restricted to the value "A01", so only the receiver's EIC identifier is allowed. The TSO's relevant EIC "10X..." shall be used as the receiver identification for the TSO and <u>not</u> the EIC area code "10Y..." from the in/out area entries in the TimeSeries Header!

#### h. Receiver Role:

For the TSO, as the recipient of the schedule message, the code "A04" shall be indicated pursuant to [6] and [3].

#### i. Message date and time:

Date and time of the transmission of the schedule message to the TSO. The time shall be indicated in UTC time (format see [6], chapter 4.3.10)

#### j. Schedule time interval:

The start and end time of the day for which the schedule message is transmitted shall be indicated in UTC time pursuant to [6], chapter 4.3.11.

# For example:

The information in the schedule message for 01/07/2018 is 2018-06-30T22:00Z/2018-07-01T22:00Z

Version:4.3 Page 48 of 107

# Appendix A.1.1.2 ScheduleTimeSeries

#### a. Senders Time Series Identification:

Freely selectable by the balance group within the scope of the specifications pursuant to [6], chapter 4.4.1.

#### b. Senders Time Series Version:

Versioning shall take place pursuant to the specifications in Appendix A.4.3 of this document.

#### c. Business Type:

The business types listed in Table H-1 are permitted as part of the schedule message

#### d. Product:

As the time series exclusively contain fifteen-minute power values, the XML code for active power (8716867000016) shall be used.

#### e. Object Aggregation:

Only "A01" shall be used.

# f. Metering Point Identification:

No entry takes place at this point. The element shall not be used.

## g. In Area; Out Area - Coding Scheme:

Only entries pursuant to EIC are permitted. The "coding scheme" indicated in [6] is restricted to the value "A01".

# h. In Party; Out Party - Coding Scheme:

Only entries pursuant to EIC are permitted. The "coding scheme" indicated in [3] is restricted to the value "A01".

# i. Capacity contract type:

Only used if "A03" has been used as business type.

The values from the allocation process shall be used.

# j. Capacity agreement identification:

Only used if "A03" has been used as business type.

The values from the allocation process shall be used.

# k. Measurement unit:

As all of the TimeSeries values need to be indicated in MW, only "MAW" is allowed as the necessary information pursuant to the code list [6].

# **Appendix A.1.1.3 Period Level**

#### a. Time Interval:

The entry for the time interval, which must take place for every TimeSeries, must correspond to the content and the form of the information on the schedule time interval.

#### b. Resolution:

The TimeSeries exclusively consists of fifteen-minute values. Only "PT15M" is permitted pursuant to [6], chapter 4.6.2.

Version:4.3 Page 49 of 107

# **Appendix A.1.1.4 Interval Level**

#### a. Pos:

For every fifteen-minute value, the position at which the relevant fifteen-minute time interval occurs in the chronological sequence of the fifteen-minute values shall be indicated. As the fifteen-minute values are always transmitted for a delivery day (based on the local time), values shall be indicated for positions 1 to 96 (on days with Daylight Saving, for 92 or 100 positions). Every position shall exist only once per TimeSeries.

#### For example:

The value for the fifteen minutes between 3:00 AM and 3:15 AM local time (UTC time in the summer: 1:00 AM to 1:15 AM) is assigned position 13.

# b. Qty:

This is where the value for the relevant position (fifteen minutes) is indicated. A maximum of 3 decimals is possible. This means that the smallest power unit that can be processed in the schedule transaction is 1 kW. The decimal points shall be separated by a point rather than a comma. Thousands separators are prohibited. A value in the form of a number >= 0 shall be transmitted for every fifteen-minute interval (interval position) of the relevant day.

# For example:

The value for 3500043 kW shall be entered as "3500.043".

Version:4.3 Page 50 of 107

# **Appendix A.1.2 Acknowledgement Message**

The basic layout of the acknowledgement message is described in the EN-TSO-E Implementation Guide for ESS 2.3 in chapter 5. Also refer to number [6] in the list of references.

The following describes how the elements of an acknowledgement message are used by the TSOs in the German market model.

# Appendix A.1.2.1 Message Header

## a. Message Identification:

ID of the acknowledgement message pursuant to the specifications in accordance with [6] (p. 36, chapter 5.3.1).

A separate (new) ID is assigned for every acknowledgement message that is sent.

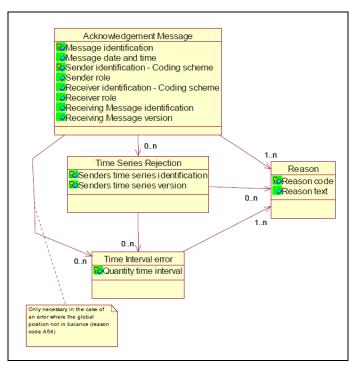


Figure A-2: ESS 2.3 acknowledgement message: Information model

# b. Message date and time:

Time at which the acknowledgement message was created in UTC.

#### c. Sender Identification - Coding Scheme:

X-EIC of the sending TSO.

"A01" is indicated as the coding scheme.

#### d. Sender Role:

The TSO, as the sender of the ACK, uses the role "A04".

#### e. Receiver Identification - Coding Scheme:

EIC of the balance group to which the ACK is sent.

"A01" is indicated as the coding scheme.

#### f. Receiver Role:

For the balance group, as the receiver of the ACK, the code "A08" [Balance responsible party] is indicated pursuant to [6] and [3].

# g. Receiving Message Identification:

Message identification from the schedule message to which a response is provided with this ACK.

# h. Receiving Message Version:

Message version from the schedule message to which a response is provided with this ACK.

Version:4.3 Page 51 of 107

# i. Reason Codes at the level of the Message Header:

Various reason codes are returned at the level of the message header depending on the result of the formal checks.

Appendix G lists the individual reason codes to be returned.

# **Appendix A.1.2.2 Time Series Rejection**

If one or more time series have been identified as faulty as part of the formal check, these are listed in the "TimeSeries Rejection" area. In this case, the following initial information is provided:

#### a. Senders Time Series Identification:

Time series identification of the rejected time series from the schedule message.

#### b. Senders Time Series Version:

Time series version of the rejected time series from the schedule message.

There are also reason codes which describe the error in more detail and, where applicable, refer to the fact that the error lies in the area of the interval level of the schedule message.

# c. Reason Codes at the level of the Time Series Rejection:

Various reason codes at the level of the TimeSeries Rejection are returned at the level of the message header depending on the result of the formal checks.

Appendix G lists the individual reason codes to be returned.

Appendix A.1.2.3 Time Interval Error

The time interval error area is indicated in two cases:

- I. If time series were identified to be erroneous on the interval level as part of the formal check, these are listed in the "Time Interval Error" area. In this case, the entries are made as subitems to the "Time Series Rejection" area.
- II. If the balance of the sent schedule message is not zero, the relevant fifteen-minute periods are also indicated in the acknowledgement message. In this case, the entries are made as sub-items to the "Message Header" area.

In both cases, the following information is provided:

#### a. Quantity Time Interval:

Time range of the fifteen-minute period in which the error has been found. Start and end of the relevant fifteen-minute period in UTC.

# For example:

"2018-01-25T12:00Z/2018-01-25T12:15Z"

indicates the time range between 1:00 PM and 1:15 PM on 25/01/2018

#### b. Reason Codes at the level of the Time Interval Error:

Various reason codes in the area of the time interval error are returned depending on the result of the formal checks.

Appendix G "Responses in the acknowledgement report" lists the individual reason codes to be returned.

Version:4.3 Page 52 of 107

# **Appendix A.1.3 Anomaly Report**

The basic layout of the anomaly report is described in the ENTSO-E Implementation Guide for ESS 2.3 in chapter 6. Also refer to number [6] in the list of references.

The following describes how the elements of an anomaly report are used by the TSOs in the German market model.

# Appendix A.1.3.1 Message Header

# a. Message Identification:

ID of the anomaly report pursuant to the specifications in accordance with [6] (p. 36, chapter 6.3.1). A separate (new) ID is assigned for every anomaly report that is sent.

# b. Message date and time:

The time at which the anomaly report is created in UTC time.

# c. Sender Identification – Coding Scheme:

X-EIC of the sending TSO.

"A01" is indicated as the coding scheme in this case.

# d. Sender Role:

The TSO, as the sender of the anomaly report, uses the code "A04".

#### e. Receiver Identification - Coding Scheme:

EIC of the balance group to which the anomaly report is sent.

"A01" is indicated as the coding scheme in this case.

#### f. Receiver Role:

For the balance group, as the receiver of the anomaly report, the code "A08" [Balance responsible party] is indicated pursuant to [5] and [3].

#### g. Schedule Time Interval

The start and end time of the day for which the anomaly report is transmitted shall be indicated in UTC time pursuant to [6], chapter 4.3.11.

# For example:

The information in the schedule message for 01/07/2018 is

2018-06-30T22:00Z/2018-07-01T22:00Z

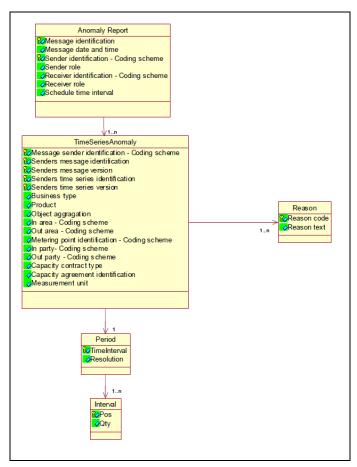


Figure A-3: ESS 2.3 anomaly report: Information model

Version:4.3 Page 53 of 107

# **Appendix A.1.3.2 Times Series Anomaly**

# a. Message Sender Identification - Coding Scheme:

EIC of the balance group whose time series is indicated here.

For external schedules, this is the information from the relevant TSO's reconciliation file (CAS). In this case, the TSO's X-EIC is indicated here.

"A01" is indicated as the coding scheme.

# b. Senders Message Identification

Message identification from the schedule message which the balance group specified in the "Message Sender Identification" element used to send the schedule data to the TSO. For external schedules, this is the information from the relevant TSO's reconciliation file (CAS).

#### c. Senders Message Version

Message version from the schedule message which the balance group specified in the "Message Sender Identification" element used to send the schedule data to the TSO. For external schedules, this is the information from the relevant TSO's reconciliation file (CAS).

#### d. Senders Time Series identification

Time series identification from the schedule message which the balance groups specified in the "Message Sender Identification" element used to send the schedule data to the TSO.

For external schedules, this is the information from the relevant TSO's reconciliation file (CAS).

#### e. Senders Time Series Version

Time series version from the schedule message which the balance group specified in the "Message Sender Identification" element used to send the schedule data to the TSO. For external schedules, this is the information from the relevant TSO's reconciliation file (CAS).

# f. Business Type:

The original business type is returned.

#### g. Product:

As the time series exclusively contain fifteen-minute power values, the code for active power ("8716867000016") must be returned.

# h. Object Aggregation:

"A01" is used.

# i. In Area; Out Area - Coding Scheme:

The area codes stipulated by the balance group [Message Sender Identification] are returned.

As only EIC are permitted here, the "A01" coding scheme is indicated.

#### j. Metering Point Identification:

No entry takes place at this point. The element shall not be indicated.

# k. In Party; Out Party - Coding Scheme:

The codes stipulated by the balance group [Message Sender Identification] are returned. As only EIC are permitted here, the "A01" coding scheme is indicated.

Version:4.3 Page 54 of 107

# I. Capacity contract type:

Only given if "A03" has been used as business type.

#### m. Capacity agreement identification:

Only indicated if "A03" has been used as business type.

#### n. Measurement unit:

As all of the TimeSeries values shall be indicated in MW, "MAW" is returned pursuant to the code list [3].

#### o. Reason:

The following reason codes, among others, are used at the level of the time series anomaly:

- "A09" Time series not matching
- "A27" Cross border capacity exceeded
- "A28" Counterpart TimeSeries missing

# **Appendix A.1.3.3 Period**

#### a. Time Interval:

The entry for the time interval corresponds to the information in the Schedule Time Interval element.

#### b. Resolution:

The TimeSeries exclusively consists of fifteen-minute values. Only "PT15M" is returned pursuant to [6], chapter 6.5.2.

#### Appendix A.1.3.4 Interval

#### a. Pos:

For every fifteen-minute value, the position at which the relevant fifteen-minute time interval occurs in the chronological sequence of the fifteen-minute values is indicated. As the fifteen-minute values are always transmitted for a delivery day (based on the local time), values shall be indicated for positions 1 to 96 (on days with Daylight Saving for 92 or 100 positions). Every position shall exist precisely once per TimeSeries.

#### For example:

The value for the fifteen minutes between 3:00 AM and 3:15 AM local time (UTC time in the summer: 1:00 AM to 1:15 AM) is assigned position 13.

# b. Qty:

This is where the value for the relevant position (fifteen minutes) is entered in MW. A maximum of 3 decimal places is possible.

#### For example:

The value for "3500043 kW" is entered as "3500.043" (MW).

Version:4.3 Page 55 of 107

# **Appendix A.1.4 Confirmation Report**

The basic layout of the confirmation report is described in the ENTSO-E Implementation Guide for ESS 2.3 in chapter 7. Also refer to number [6] in the list of references.

The following describes how the elements of a confirmation report are used by the TSOs in the German market model.

# Appendix A.1.4.1 Message Header

## a. Message Identification:

ID of the confirmation report pursuant to the specifications in accordance with [6] (p. 36, chapter 5.3.1).

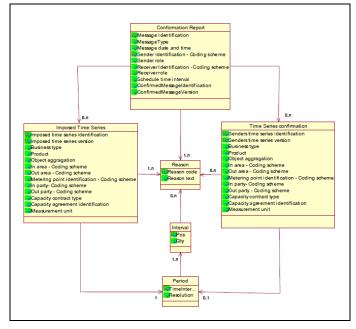


Figure A-4: ESS 2.3 confirmation report: Information model

A separate (new) ID is assigned for every confirmation report that is sent.

# b. Message Type:

One of the following message types is used depending on the time at which the confirmation report is sent:

- i. "A07" Intermediate Confirmation Report
- ii. "A08" Final Confirmation Report
- iii. "A09" Finalised Schedules (Day-Ahead Confirmation Report)

#### c. Message date and time:

The time at which the confirmation report is created in UTC time.

# d. Sender Identification - Coding Scheme:

X-EIC of the sending TSO.

"A01" is indicated as the coding scheme.

#### e. Sender Role:

The TSO, as the sender of the confirmation report, uses the role "A04".

#### f. Receiver Identification - Coding Scheme:

EIC of the balance group to which the confirmation report is sent.

"A01" is indicated as the coding scheme.

# g. Receiver Role:

For the balance group, as the receiver of the confirmation report, the code "A08" [Balance responsible party] is indicated pursuant to [5] and [3].

#### h. Schedule Time Interval

The start and end time of the day for which the confirmation report is transmitted shall be indicated in UTC time pursuant to [6], chapter 7.2.8.

Version:4.3 Page 56 of 107

#### For example:

The information in the schedule message for 01/07/2018 is

2018-06-30T22:00Z/2018-07-01T22:00Z

# i. Confirmed Message Identification

Message identification from the schedule message to which a response is provided with this confirmation report.

# j. Confirmed Message Version

Message version from the schedule message to which a response is provided with this confirmation report.

#### k. Reason:

The following reasons codes are used at the level of the message header:

- "A06"- Schedule accepted
- "A07"- Schedule partially accepted
- "A28"- Counterpart TimeSeries missing

# **Appendix A.1.4.2 Time Series Confirmation**

#### a. Senders Time Series identification

Time series identification from the schedule message which has been sent by the BRP.

#### b. Senders Time Series Version

Time series version from the schedule message which has been sent by the BRP.

#### c. Business Type:

The original business type is returned.

#### d. Product:

As the time series exclusively contain fifteen-minute power values, the code for active power ("8716867000016") must be returned.

#### e. Object Aggregation:

"A01" is used.

#### f. In Area; Out Area - Coding Scheme:

The area codes stipulated by the balance group [Receiver Identification] are returned. As only EIC are permitted, the "A01" coding scheme is indicated.

# g. Metering Point Identification:

No entry takes place at this point. The element shall not be indicated.

#### h. In Party; Out Party - Coding Scheme:

The codes stipulated by the balance group [Receiver Identification] are returned. As only EIC are permitted here, the "A01" coding scheme is indicated.

# i. Capacity contract type:

Only indicated if "A03" has been entered as the business type.

#### j. Capacity agreement identification:

Only indicated if "A03" has been entered as the business type.

Version:4.3 Page 57 of 107

# k. Measurement unit:

As all of the TimeSeries values need to be indicated in MW, "MAW" is returned pursuant to the code list [3].

#### l. Reason:

The following reason codes, among others, are used as the level of the time series confirmation:

"A63"- Time series modified

# **Appendix A.1.4.3 Imposed TimeSeries**

# a. Imposed Time Series Identification

The imposed TimeSeries Identification is generated by the TSO, as no time series with this constellation has previously been reported by the BRP.

# b. Imposed Time Series Version

Is identical to the information in the "Confirmed Message Version" element from the message header.

## c. Business Type:

An allowed business type pursuant to 0 is returned.

#### d. Product:

As the time series exclusively contain fifteen-minute power values, the code for active power ("8716867000016") is returned.

#### e. Object Aggregation:

"A01" is used.

## f. In Area; Out Area - Coding Scheme:

The necessary area codes for the imposed TimeSeries are returned. As only EIC are permitted here, the "A01" coding scheme is indicated.

## g. Metering Point Identification:

No entry takes place at this point. The element shall not be indicated.

# h. In Party; Out Party - Coding Scheme:

The necessary codes for the Imposed TimeSeries are returned.

As only EIC are permitted here, the "A01" coding scheme is indicated.

# i. Capacity contract type:

Only indicated if "A03" has been entered as the business type.

#### j. Capacity agreement identification:

Only indicated if "A03" has been entered as the business type.

#### k. Measurement unit:

As all of the TimeSeries values need to be indicated in MW, "MAW" is returned pursuant to the code list [3].

#### l. Reason:

The following reason codes, among others, are used at the level of the Imposed TimeSeries:

Version:4.3 Page 58 of 107

- "A30" Imposed TimeSeries from nominated party's TimeSeries
- "A63" Time series modified

# Appendix A.1.4.4 Period

#### a. Time Interval:

The entry for the time interval corresponds to the information in the Schedule Time Interval element in the message header of the confirmation report.

# Example:

"2018-01-25T12:00Z/2018-01-25T12:15Z"

indicates the time range between 1:00 PM and 1:15 PM on 25/01/2018.

#### b. **Resolution**:

The TimeSeries exclusively consists of fifteen-minute values. Only "PT15M" is returned pursuant to [6], chapter 6.5.2.

# **Appendix A.1.4.5 Interval**

#### a. Pos:

For every fifteen-minute value, the position at which the relevant fifteen-minute time interval occurs in the chronological sequence of the fifteen-minute values is indicated. As the fifteen-minute values are always transmitted for a delivery day (based on local time), values shall be indicated for positions 1 to 96 (on days with Daylight saving, for 92 or 100 positions). Every position shall exist only once per TimeSeries.

#### For example:

The value for the fifteen minutes between 3:00 AM and 3:15 AM local time (UTC time in the summer: 1:00 AM to 1:15 AM) is assigned position 13.

#### b. Qty:

This is where the value for the relevant position (fifteen minutes) is entered in MW. A maximum of 3 decimals is possible.

# For example:

The value for 3500043 kW is entered as "3500.043" (MW).

#### c. Reason:

The following reason codes, among others, are used at the interval level:

- "A43" Quantity increased
- "A44" Quantity decreased

Version:4.3 Page 59 of 107

# Appendix A.2 CIM / IEC data format 62325-451

Alternatively, it is also possible to send a schedule message with the CIM data format [62325-451-2:2014] (ESS CIM).

If a schedule message is sent in the CIM IEC 62325-451-2 data format, the TSOs will also respond with messages from that format family.

For the official Implementation Guide, as amended, see [8].

# Appendix A.2.1 Differences to the ESS 2.3 data format

The main differences to the ESS 2.3 data format are:

- The standardisation and inclusion of CIM means that all elements have received new names.
- In the message header, the domain, subject\_MarketParticipant and subject\_MarketParticipant.marketRole elements have been added, while at the level of the time series, the curveType has been added.
- Confirmation report/anomaly report:
   A CIM IEC document is also sent as a confirmation report/anomaly report: CIM IEC 62325-451-2. Once again, the standardisation and inclusion of CIM means that all elements have received new names.
- Acknowledgement message:
   A CIM IEC document is also sent as an acknowledgement: CIM IEC 62325-451-1. Once again, the standardisation and inclusion of CIM means that all elements have received new names.

Version:4.3 Page 60 of 107

# Appendix A.2.2 Schedule Message [62325-451-2:2014]

The basic layout of a CIM schedule message is described in 62325-451-2:2014, in chapters 6.1 and 6.2. Also refer to [8].

The following describes how the elements of a schedule message are to be used in the German market model.

A BRP schedule message shall contain all the data for all schedules (TimeSeries) for a delivery day.

The following entries shall be made in the schedule message:

# Appendix A.2.2.1 Message Header

As can be seen in Figure A-6, all elements in the file have received a new name as a result of the standardisation and inclusion of CIM.

The domain.mRID, subject\_Market-Participant.mRID, subject\_MarketParticipant.marketRole.type and matching\_Time\_Period.timeInterval elements have also been added.

a. mRID [formerly Message Identification]:

Freely selectable by the balance group within the scope of the specifications pursuant to [8]. It shall not exceed 35 alphanumeric characters.

This unique ID shall be assigned per delivery day, schedule type and sender/receiver tuple.

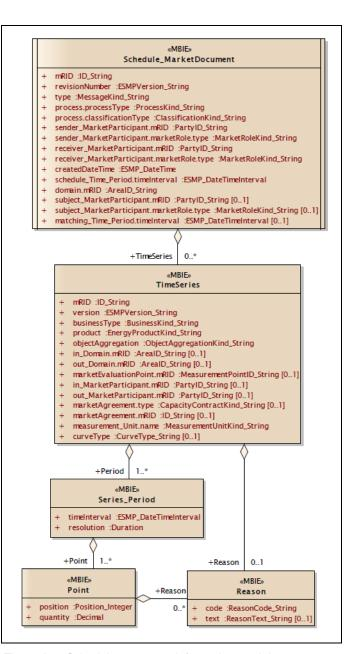


Figure A-5: Schedule message: Information model




Figure A-6: Differences between the schedule message Header in both File Types

Version:4.3 Page 61 of 107

# b. revisionNumber [formerly Message Version]:

The versioning shall take place pursuant to the specifications in Appendix A.4.3 of this document.

# c. type [formerly Message Type]:

"A01" shall be entered for the schedule message.

# d. process.processType [formerly Process Type]:

For schedule messages, the code "A17" [Schedule Day] shall be entered for all process phases (day-ahead, intraday, day after).

# e. process.classificationType [formerly Schedule Classification Type]:

"A01" shall be entered for the schedule message.

# f. **sender\_MarketParticipant.mRID** [formerly Sender Identification] – Coding **Scheme:** The "coding scheme" indicated in [8] is restricted to the value "A01". This means that only an EIC identifier for the sender is allowed.

# g. sender\_MarketParticipant.marketRole.type [formerly Sender Role]:

For the balance group, as the sender of the schedule message, the code "A08" [Balance responsible party] shall be indicated pursuant to [8] and [3].

- h. **receiver\_MarketParticipant.mRID** [formerly Receiver Identification] Coding Scheme: The "coding scheme" indicated in [8] is restricted to the value "A01". This means that only the receiver's EIC identifier is permitted. The TSO's relevant EIC "10X..." shall be entered as the receiver\_MarketParticipant.mRID and not the EIC area code "10Y..." from the in/out entries in the TimeSeries Header!
- i. receiver\_MarketParticipant.marketRole.type [formerly Receiver Role]:
   For the TSO, as the recipient of the schedule message, the code "A04" shall be indicated pursuant to [8] and [3].
- j. **createdDateTime** [formerly Message date and time]:

Date and time of transmission of the schedule message to the TSO. The time shall be indicated in UTC time.

# k. schedule\_Time\_Period.timeInterval [formerly Schedule time interval]:

The start and end time of the day for which the schedule message is transmitted shall be indicated in UTC time.

# Example:

The information in the schedule message for 01/07/2018 is

2018-06-30T22:00Z/2018-07-01T22:00Z

The following elements are new in relation to the ESS 2.3 data format

#### I. domain.mRID [new]:

The TSO's relevant EIC area code "10Y..." to which the schedule document is sent shall be entered as the domain. The "coding scheme" indicated in [8] is restricted to the value "A01". This means that only the EIC identifier for the Domain.mRID is allowed.

# m. subject\_MarketParticipant.mRID [new]:

This element shall contain the same content as in the "Sender\_MarketParticipant.mRID" element.

Version:4.3 Page 62 of 107

# n. subject\_MarketParticipant.marketRole.type [new]:

This element shall contain the same content as in the "Sender\_MarketParticipant.marketRole.type" element.

# o. matching\_Time\_Period.timeInterval [new]:

Not used for a schedule message. As a result, it shall therefore not be indicated as part of the schedule message.

# Appendix A.2.2.2 ScheduleTimeSeries

As can be seen in Figure A-7, all elements in the file have received a new name as a result of the standardisation and inclusion of CIM.

The CurveType element has also been added.

a. mRID [formerly Senders Time Series Identification]:

The mRID for a time series shall not exceed

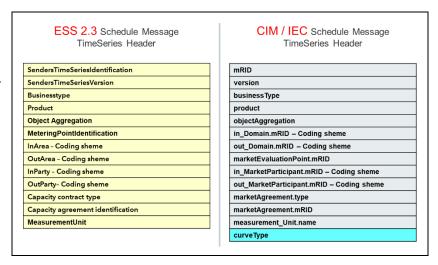


Figure A-7: Differences between the TimeSeries Header in both File Types

35 alphanumeric characters and shall not be repeated within a file.

#### b. **version** [formerly Senders Time Series Version]:

The versioning shall take place pursuant to the specifications in Appendix A.4.3 of this document.

#### c. businessType:

The business types listed in Table H-1 are permitted as part of the schedule message

#### d. product:

As the time series exclusively contain fifteen-minute power values, the code for active power ("8716867000016") shall be used.

#### e. objectAggregation:

Only "A01" shall be entered.

f. in\_Domain.mRID or out\_Domain.mRID [formerly In Area or Out Area - Coding Scheme]:

The "coding scheme" indicated in [8] is restricted to the value "A01". This means that only the EIC identifier is allowed.

g. marketEvaluationPoint.mRID [formerly Metering Point Identification]:

The element shall not be indicated.

#### h. in MarketParticipant.mRID or out MarketParticipant.mRID:

[formerly In Party; or Out Party - Coding Scheme]:

Version:4.3 Page 63 of 107

The "coding scheme" indicated in [8] is restricted to the value "A01". This means that only the EIC identifier is allowed.

# i. marketAgreement.type [formerly Capacity contract type]:

Only indicated if "A03" has been entered as the business type.

The values from the allocation process shall be used.

# j. marketAgreement.mRID [formerly Capacity agreement identification]:

Only indicated if "A03" has been entered as the business type.

The values from the allocation process shall be used.

# k. **measurement\_Unit.name** [formerly Measurement unit]:

As all of the TimeSeries values need to be indicated in MW, only "MAW" is allowed as the necessary information pursuant to the code list [3].

# l. curveType [new]:

Only the "A01" [Sequential fixed size block] identification may be entered for schedule messages.

# **Appendix A.2.2.3 Period Level**

# a. timeInterval [formerly Time Interval]:

The entry for the time interval, which shall take place for every TimeSeries, shall correspond to the schedule Time Period.timeInterval from the document header.

#### b. resolution:

The TimeSeries exclusively consists of fifteen-minute values. Only "PT15M" is permitted.

# Appendix A.2.2.4 Point Level [formerly: Interval]

#### a. **position** [formerly Pos]:

For every fifteen-minute value, the position at which the relevant fifteen-minute time interval occurs in the chronological sequence of the fifteen-minute values shall be indicated. As the fifteen-minute values are always transmitted for a delivery day (based on the local time), values shall be indicated for positions 1 to 96 (on days with Daylight saving, for 92 or 100 positions). Every position shall exist only once per TimeSeries.

#### Example:

The value for the fifteen minutes between 3:00 AM and 3:15 AM local time (UTC time in the summer: 1:00 AM to 1:15 AM) is assigned position 13.

#### b. quantity [formerly Qty]:

This is where the value for the relevant position (fifteen minutes) is entered in MW. A maximum of 3 decimals is possible. This means that the smallest power unit that can be processed in the schedule transaction is 1 kW. The decimal points shall be separated by a point rather than a comma. Thousands separators are prohibited. A value

Version:4.3 Page 64 of 107

in the form of a number >= 0 shall be transmitted for every fifteen-minute interval (interval position) of the relevant day.

# Example:

The value for 3500043 kW shall be entered as "3500.043" (MW).

Version:4.3 Page 65 of 107

# Appendix A.2.3 Acknowledgement Document [62325-451-1:2013]

The basic layout of the acknowledgement document is described in 62325-451-1:2013. Also refer to [9].

The following describes how the elements of an acknowledgement document are used by the TSOs in the German market model.

# Appendix A.2.3.1 Acknowledement MarketDocument

#### a. mRID:

ID of the acknowledgement message pursuant to the specifications in accordance with [9] (p. 25, tab. 19; row 2).

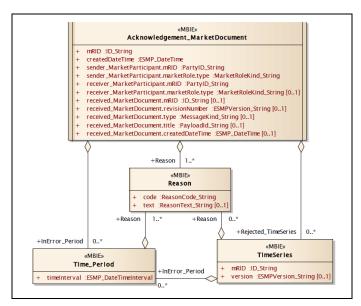


Figure A-8: Acknowledgement document: Information model

A separate (new) ID is assigned for every acknowledgement message that is sent.

#### b. createdDateTime:

Time at which the acknowledgement message was created in UTC.

# c. Sender\_MarketParticipant.mRID - Coding Scheme:

X-EIC of the sending TSO.

"A01" is indicated as the coding scheme.

# d. Sender\_MarketParticipant.marketRole.type:

The TSO, as the sender of the ACK, uses the role "A04".

#### e. Receiver\_MarketParticipant.mRID - Coding Scheme:

EIC of the balance group to which the ACK is sent.

"A01" is indicated as the coding scheme.

#### f. Receiver MarketParticipant.marketRole.type:

For the balance group, as the receiver of the ACK, the code "A08" [Balance responsible party] is indicated pursuant to [9] and [3].

#### g. Received MarketDocument.mRID:

mRID at the message level of the schedule message to which a response is provided with this ACK.

#### h. Received MarketDocument.revisionNumber:

Version number (revisionNumber) at the message level of the schedule message to which a response is provided with this ACK.

## i. Received\_MarketDocument.type:

Type from the schedule message to which a response is provided with this ACK.

#### j. Received MarketDocument.title:

This element is not used as part of a "normal" ACK.

Version:4.3 Page 66 of 107

#### k. Received MarketDocument.createdDateTime:

Creation date and time (createdDateTime) from the schedule message to which a response is provided with this ACK.

#### l. Reason

Various reason codes are returned at the level of the message header depending on the result of the formal checks.

Appendix G "Responses in the acknowledgement report" lists the individual reason codes to be returned.

# **Appendix A.2.3.2 Time Series**

If time series were sent which were identified as faulty as part of the formal check, these are listed in the "rejected\_TimeSeries" area. In this case, the following initial information will be provided:

#### a. mRID:

mRID of the TimeSeries from the schedule message to which a response is provided with this ACK.

#### b. Version:

Version of the TimeSeries from the schedule message to which a response is provided with this ACK.

Reason codes are also given, which describe the error in greater detail and, where applicable, refer to the fact that the error occured at interval level of the schedule message.

#### c. Reason:

Various reason codes at the level of the TimeSeries Rejection are returned at the level of the message header depending on the result of the formal checks.

Appendix G lists the individual reason codes to be returned.

#### Appendix A.2.3.3 Time\_Period

The Time Period area is indicated in two cases:

- I. If time series are part of the sent schedule message, for which errors were identified in the point level area as part of the formal check, these are listed in the "Time\_Period" area. In this case, the entries are made as subitems to the "TimeSeries" area.
- II. If the balance of the sent schedule message is not zero, the relevant fifteen-minute periods are also indicated in the acknowledgement message. In this case, the entries are made as subitems to the "AcknowledgementMarketDocument" area.

Version:4.3 Page 67 of 107

In both cases, the following information is provided:

#### a. TimeInterval

Time range of the fifteen-minute period in which the error was found. Start and end of the relevant fifteen-minute period in UTC.

# For example:

"2018-01-25T12:00Z/2018-01-25T12:15Z" indicates the time range between 1:00 PM and 1:15 PM on 25/01/2018.

#### b. Reason

Various reason codes in the Time\_Period area are returned depending on the result of the formal checks.

Appendix G lists the individual reason codes to be returned.

Version:4.3 Page 68 of 107

# Appendix A.2.4 Acknowledgement Document - Technical ACK

The "Technical ACK" is a special variation of the acknowledgement document.

It is sent, if errors are identified in the file structure for a CIM schedule message or a CIM status request and the further processing of the file is no longer possible as a result of these errors.

In addition, a technical ACK can only be sent if it is still possible to extract the sender ID, despite the errors in the file structure. Otherwise, the TSO is not able to determine who sent the file.




Figure A-9: Acknowledgement document: Information model

In the event of a technical ACK, only the message header with a number of reason codes is returned.

# Appendix A.2.4.1 Message Header

#### a. mRID:

ID of the acknowledgement message pursuant to the specifications in accordance with [9] (p. 25, tab. 19;

row 2).

A separate (new) ID is assigned for every acknowledgement message that is sent.

#### b. createdDateTime:

Time at which the acknowledgement message was created in UTC.

#### c. Sender\_MarketParticipant.mRID - Coding Scheme:

X-EIC of the sending TSO.

"A01" is indicated as the coding scheme.

#### d. Sender MarketParticipant.marketRole.type:

The TSO, as the sender of the ACK, uses the role "A04".

#### e. Receiver\_MarketParticipant.mRID - Coding Scheme:

EIC of the balance group to which the ACK is sent.

"A01" is indicated as the coding scheme.

#### f. Receiver MarketParticipant.marketRole.type:

For the balance group, as the receiver of the ACK, the code "A08" [Balance responsible party] is indicated pursuant to [9] and [3].

#### g. Received MarketDocument.mRID:

This element is not used for a technical ACK.

#### h. Received MarketDocument.revisionNumber:

This element is not used for a technical ACK.

Version:4.3 Page 69 of 107

# i. Received\_MarketDocument.type:

This element is not used for a technical ACK.

# j. Received\_MarketDocument.title:

File name of the file to which a response is issued with this technical ACK.

# k. Received\_MarketDocument.createdDateTime:

This element is not used for a technical ACK.

# I. Reason Codes at the level of the Message Header

- "A02" Message fully rejected
- "A94" Document cannot be processed by receiving system (The receiving system cannot process that document in question)

Version:4.3 Page 70 of 107

# Appendix A.2.5 Anomaly Report [62325-451-2:2014]

The basic layout of the anomaly report is described in 62325-451-2:2014 in chapters 6.3 and 6.4. Also refer to [8].

The following shows how the elements of an anomaly report are used by the TSOs in the German market model.

# Appendix A.2.5.1 AnomalyReport\_ MarketDocument

#### a. mRID:

ID of the anomaly report pursuant to the specifications in accordance with [8] (p. 47, chapter 6.3.3.1).

A separate (new) ID is assigned for every anomaly report that is sent.

#### b. createdDateTime:

The time at which the anomaly report is created in UTC time.

# c. sender\_MarketParticipant.mRID – Coding Scheme:

X-EIC of the sending TSO. "A01" is indicated as the coding scheme.

# d. sender\_MarketParticipant.marketRole.type:

The TSO, as the sender of the ACK, uses the role "A04".

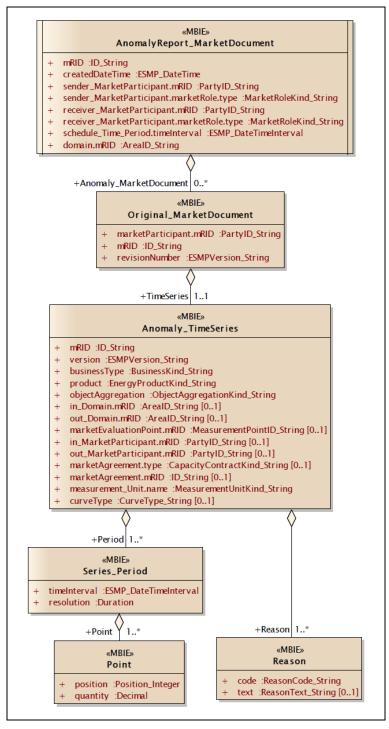


Figure A-10: Anomaly report: Information model

#### e. receiver\_MarketParticipant.mRID - Coding Scheme:

EIC of the balance group to which the ACK is sent.

"A01" is indicated as the coding scheme.

#### f. receiver MarketParticipant.marketRole.type:

For the balance group, as the receiver of the ACK, the code "A08" [Balance responsible party] is indicated pursuant to [6] and [3].

Version:4.3 Page 71 of 107

# g. schedule\_Time\_Period.timeInterval:

The start and end time of the day for which the schedule message is transmitted shall be indicated in UTC time.

# h. domain.mRID - Coding Scheme:

The relevant EIC area code "10Y..." of the TSO sending the document is entered as the domain. The "coding scheme" indicated in [6] is restricted to the value "A01".

# **Appendix A.2.5.2 Original Market Document**

# a. marketParticipant.mRID - Coding Scheme:

EIC of the balance group whose time series is indicated.

For external schedules, this is the information from the relevant TSO's reconciliation file (CAS). In this case, the TSO's X-EIC is indicated here.

"A01" is used as the coding scheme.

#### b. mRID:

mRID from the schedule message that was sent to the TSO.

For external schedules, this is the information from the relevant TSO's reconciliation file (CAS).

#### c. revisionNumber:

revisionNumber from the schedule message that was sent to the TSO.

For external schedules, this is the information from the relevant TSO's reconciliation file (CAS).

# Appendix A.2.5.3 Anomaly\_TimeSeries

#### a. mRID:

mRID of the TimeSeries from the schedule message which the balance group specified in the "marketParticipant.mRID" element used to send the schedule data to the TSO. For external schedules, this is the information from the relevant TSO's reconciliation file (CAS).

# b. version:

Version of the time series from the schedule message which the balance group specified in the "marketParticipant.mRID" element used to send the schedule data to the TSO. For external schedules s, this is the information from the relevant TSO's reconciliation file (CAS).

# c. businessType:

The sent business type is returned.

#### d. product:

As the time series only contains fifteen-minute power values, the code for active power ("8716867000016") must be returned.

# e. objectAggregation:

"A01" is used.

# f. in\_Domain.mRID; out\_Domain.mRID - Coding Scheme:

The area codes stipulated by the balance group [marketParticipant.mRID] are returned. As only EIC are permitted here, the "A01" coding scheme is indicated.

Version:4.3 Page 72 of 107

#### g. in\_MarketParticipant.mRID; out\_MarketParticipant.mRID - Coding Scheme:

The codes stipulated by the balance group [marketParticipant.mRID] are returned. As only EIC are permitted here, the "A01" coding scheme is indicated.

#### h. marketAgreement.type:

Only indicated if "A03" has been entered as the business type.

#### i. marketAgreement.mRID:

Only indicated if "A03" has been entered as the business type.

#### j. measurement Unit.name:

As all of the TimeSeries values need to be indicated in MW, "MAW" is returned pursuant to the code list [3].

#### k. reason:

The following reason codes, among others, are used at the level of the Anomaly\_TimeSeries:

- "A09" Time series not matching
- "A27" Cross border capacity exceeded
- "A28" Counterpart TimeSeries missing

#### Appendix A.2.5.4 Series\_Period

#### a. timeInterval:

The entry corresponds to the information in the schedule\_Time\_Period.timeInterval element.

#### b. resolution:

The TimeSeries exclusively consists of fifteen-minute values. Only "PT15M" is permitted.

#### **Appendix A.2.5.5 Point**

#### a. position:

For every fifteen-minute value, the position at which the relevant fifteen-minute time interval occurs in the chronological sequence of the fifteen-minute values is indicated. As the fifteen-minute values are always transmitted for a delivery day (based on the local time), values shall be indicated for positions 1 to 96 (on days with daylight saving either 92 or 100 positions). Every position shall exist only once per TimeSeries.

#### b. quantity:

This is where the value for the relevant position (fifteen minutes) is entered in MW. A maximum of 3 decimals is possible.

Version:4.3 Page 73 of 107

#### Appendix A.2.6 Confirmation Report [62325-451-2:2014]

The basic layout of the confirmation report is described in 62325-451-2:2014 in chapters 6.5 and 6.6. Also refer to [8].

The following describes how the elements of a confirmation report are used by the TSOs in the German market model.

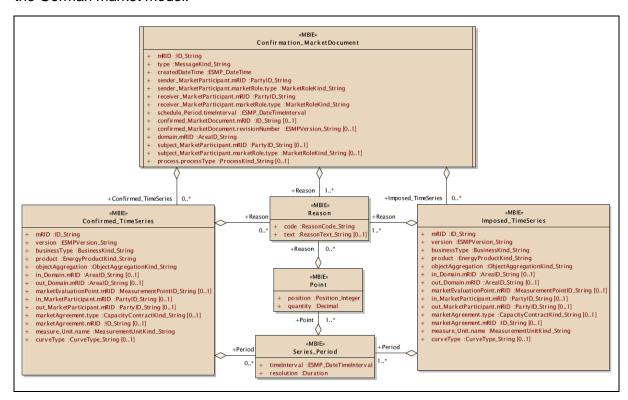


Figure A-11: Confirmation report: Information model

#### Appendix A.2.6.1 Confirmation\_MarketDocument

#### a. mRID:

mRID of the confirmation report pursuant to the specifications in accordance with [8]. A separate (new) mRID is assigned for every confirmation report that is sent.

#### b. type:

One of the following types is used depending on the time at which the confirmation report is sent:

- i. "A07" Intermediate Confirmation Report
- ii. "A08" Final Confirmation Report
- iii. "A09" Finalised Schedules

#### c. createdDateTime:

The time at which the confirmation report is created in UTC time.

#### d. sender\_MarketParticipant.mRID - coding scheme:

X-EIC of the sending TSO.

"A01" is indicated as the coding scheme.

Version:4.3 Page 74 of 107

#### e. sender\_MarketParticipant.marketRole.type:

The TSO, as the sender of the confirmation report, uses the role "A04".

#### f. receiver\_MarketParticipant.mRID - coding scheme:

EIC of the balance group to which the confirmation report is sent.

"A01" is indicated as the coding scheme.

#### g. receiver\_MarketParticipant.marketRole.type:

For the balance group, as the receiver of the confirmation report, the code "A08" [Balance responsible party] is indicated pursuant to [5] and [3].

#### h. schedule Period.timeInterval:

The start and end time of the day for which the confirmation report is transmitted shall be indicated in UTC time pursuant to [6], chapter 7.2.8.

#### i. confirmed MarketDocument.mRID:

mRID from the schedule message to which a response is provided with this confirmation report.

#### j. confirmed\_MarketDocument.revisionNumber:

Message version from the schedule message to which a response is provided with this confirmation report.

#### k. domain.mRID - Coding Scheme:

The relevant EIC area code "10Y..." of the TSO sending the document is entered as the domain. The "coding scheme" indicated in [6] is restricted to the value "A01", so only the EIC identifier is allowed.

#### l. reason:

The following reasons codes are used at the level of the Confirmation\_MarketDocument:

- "A06" Schedule accepted
- "A07" Schedule partially accepted
- "A28"- Counterpart TimeSeries missing

#### **Appendix A.2.6.2 Confirmed TimeSeries**

#### a. mRID:

mRID from the schedule message that was sent to the TSO.

#### b. version:

Version of the TimeSeries from the schedule message that was sent to the TSO.

#### c. businessType:

One of the business types listed in Table H-1 is returned.

#### d. product:

As the time series only contains fifteen-minute power values, the code for active power ("8716867000016") must be returned.

#### e. objectAggregation:

"A01" is used.

#### f. in Domain.mRID; out Domain.mRID- Coding Scheme:

The area codes stipulated by the balance group [receiver\_MarketParticipant.mRID] are

Version:4.3 Page 75 of 107

returned.

As only EIC are permitted here, the "A01" coding scheme is indicated.

Version:4.3 Page 76 of 107

#### g. in\_MarketParticipant.mRID; out\_MarketParticipant.mRID - Coding Scheme:

The codes stipulated by the balance group [receiver\_MarketParticipant.mRID] are returned.

As only EIC are permitted here, the "A01" coding scheme is indicated.

#### h. marketAgreement.type:

Only indicated if "A03" has been entered as the business type.

#### i. marketAgreement.mRID:

Only indicated if "A03" has been entered as the business type.

#### j. measurement Unit.name:

As all of the TimeSeries values need to be indicated in MW, "MAW" is returned pursuant to the code list [3].

#### k. reason:

The following reason codes, among others, are used at the level of the Confirmed TimeSeries:

"A63" - Time series modified

#### **Appendix A.2.6.3 Imposed TimeSeries**

#### a. mRID:

The mRID is generated by the TSO, as no time series with this constellation bas previously been reported by the BRP.

#### b. version:

Is identical to the information in the "Version" element from the message header.

#### c. businessType:

One of the business types listed in Table H-1 is returned.

#### d. product:

As the time series only contains fifteen-minute power values, the code for active power ("8716867000016") must be returned.

#### e. objectAggregation:

"A01" is used.

#### f. in Domain.mRID; out Domain.mRID- Coding Scheme:

The area codes stipulated by the balance group [receiver\_MarketParticipant.mRID] are returned.

As only EIC are permitted here, the "A01" coding scheme is indicated.

#### g. in\_MarketParticipant.mRID; out\_MarketParticipant.mRID - Coding Scheme:

The codes stipulated by the balance group [receiver\_MarketParticipant.mRID] are returned.

As only EIC are permitted here, the "A01" coding scheme is indicated.

#### h. marketAgreement.type:

Only indicated if "A03" has been entered as the business type.

Version:4.3 Page 77 of 107

#### i. marketAgreement.mRID:

Only indicated if "A03" has been entered as the business type.

#### j. measurement Unit.name:

As all of the TimeSeries values need to be indicated in MW, "MAW" is returned pursuant to the code list [3].

#### k. reason:

The following reason codes, among others, are used at the level of the Imposed TimeSeries:

- "A30" Imposed TimeSeries from nominated party's TimeSeries
- "A63" Time series modified

#### **Appendix A.2.6.4 Series Period**

#### a. timeInterval:

The entry for the time interval corresponds to the information in the Schedule Time Interval element in the message header of the confirmation report.

#### b. resolution:

The TimeSeries exclusively consists of fifteen-minute values. Only "PT15M" is permitted.

#### **Appendix A.2.6.5 Point**

#### a. position:

For every fifteen-minute value, the position at which the relevant fifteen-minute time interval occurs in the chronological sequence of the fifteen-minute values is indicated. As the fifteen-minute values are always transmitted for a delivery day (based on the local time), values shall be indicated for positions 1 to 96 (on days with daylight saving either 92 or 100 positions). Every position shall exist only once per TimeSeries.

#### b. quantity:

This is where the value for the relevant position (fifteen minutes) is entered in MW. A maximum of 3 decimals is possible.

#### c. reason:

The following reason codes, among others, are used at the Point level:

- "A43" Quantity increased
- "A44" Quantity decreased

Version:4.3 Page 78 of 107

# Appendix A.3 Status Request Appendix A.3.1 Status Request 1.0

The basic layout of the status report is described in the ENTSO-E Implementation Guide for the ETSO STATUS REQUEST. Also refer to number [7] in the list of references.

The following describes how the elements of a status request are used by the TSOs in the German market model.

#### **Appendix A.3.1.1 Message Header**

# StatusRequest Message Identification Message Type Process type Sender identification - Sender coding scheme Sender role Receiver identification - Receiver coding scheme Receiver role Message date and time Requested time interval

Figure A-12: Status Request 1.0: Information model

#### a) Message Identification:

ID of the status request document pursuant to the specifications in accordance with [7] (p. 11, chapter 5.3.1). A separate (new) ID shall be assigned for every status request that is sent.

#### b) Message Type:

The value "A59" [status request for a status within a process] shall be entered here.

#### c) Process Type:

For a status request, the code "A17" [Schedule Day] shall be entered for all process phases (day-ahead, intraday, day after schedule changes).

#### d) Sender Identification - Coding Scheme:

EIC of the balance group as the sender of the status request. As only EIC are allowed here, the value "A01" shall be used as the "Coding Scheme".

#### e) Sender Role:

For the balance group, as the sender of the status request, the code "A08" [Balance responsible party] shall be indicated pursuant to [6] and [3].

#### f) Receiver Identification - Coding Scheme:

The relevant EIC "10X..." shall be used as the ReceiverIdentification for the TSO and not the EIC area code "10Y...".

As only EIC are permitted here, the value "A01" shall be used as the "Coding Scheme".

#### g) Receiver Role:

For the TSO, as the recipient of the status request, the code "A04" shall be indicated pursuant to [6] and [3].

#### h) Message Date and Time:

The time at which the status request is created in UTC time.

#### i) Requested time interval:

The start and end time of the day for which the status request is to be issued shall be indicated. The times shall be indicated in UTC.

Version:4.3 Page 79 of 107

# For example:

The information for a request on schedule day 01/07/2018 is 2018-06-30T22:00Z/2018-07-01T22:00Z

Version:4.3 Page 80 of 107

#### Appendix A.3.2 CIM Status Request [62325-451-5:2015]

The basic layout of the CIM status request is described in document [10] in chapters 6.3 and 6.4.

The following shows how the elements of a CIM status request are used by the TSOs in the German market model.

#### Appendix A.3.2.1 Message Header

#### a) mRID:

ID of the status request document pursuant to the specifications in accordance with [10] (p. 31, chapter 6.3.3.1, table 38).




Figure A-13: CIM status request: Assembly model

A separate (new) ID shall be assigned for every status request that is sent.

#### b) type:

The value "A59" [status request for a status within a process] shall be entered here.

#### c) sender\_MarketParticipant.mRID:

The "coding scheme" indicated in [10] is restricted to the value "A01". This means that only the EIC identifier for the sender is allowed.

#### d) sender\_MarketParticipantmarketRole.type:

For the balance group, as the sender of the status request, the code "A08" [Balance responsible party] shall be indicated pursuant to [10] and [3].

#### e) receiver MarketParticipant.mRID:

The relevant EIC "10X..." shall be used as the ReceiverIdentification for the TSO and <u>not</u> the EIC area code "10Y...".

The "coding scheme" indicated in [10] is restricted to the value "A01". This means that only the receiver's EIC identifier is allowed.

#### f) receiver\_MarketParticipant.marketRole.type:

For the TSO, as the recipient of the status request, the code "A04" shall be indicated pursuant to [10] and [3].

#### g) createdDateTime:

The time at which the status request is created in UTC time.

#### **Appendix A.3.2.2 Attribute Instance Component**

The following 3 attributes shall be entered in the Attribute Instance Component area:

#### a. Attribute:

The "subject MarketParticipant.mRID" text/value shall be entered here.

#### b. attributeValue:

The EIC of the balance group for which the status request is to be issued shall be entered here.

Version:4.3 Page 81 of 107

#### c. Attribute:

The "subject\_MarketParticipant.marketRole.type" text/value shall be entered here.

#### d. AttributeValue:

For the balance group the code "A08" [Balance responsible party] shall be indicated pursuant to [3].

#### e. Attribute:

The "schedule Time Period.timeInterval" text/value shall be entered here.

#### f. AttributeValue:

The start and end time of the day for which the status request is to be issued shall be indicated. The times shall be indicated in UTC.

#### Example:

The information for a request on schedule day 01/07/2018 is 2018-06-30T22:00Z/2018-07-01T22:00Z

Version:4.3 Page 82 of 107

# Appendix A.4 Specifications for all data formats Appendix A.4.1 General information

The following general principles apply for the creation of for all messages used in the scheduling process:

#### **Appendix A.4.1.1 Netting**

"Netted" TimeSeries without algebraic signs shall be indicated.

The direction is determined by the information given in the "In Area", "Out Area", "In Party", "Out Party" [ESS 2.3] or "in\_Domain.mRID", "out\_Domain.mRID", "in\_MarketParticipant.mRID" and "out\_MarketParticipant.mRID" [CIM] elements.

If both directions exist, a TimeSeries is reported for every direction.

Only one of these two TimeSeries can receive a value different from zero for a 15 minute interval.

The netting rule does not apply at auctioned borders that use certificates ("Capacity Agreement Identification" and "Capacity Contract Type" or "marketAgreement.type" and "marketAgreement.mRID"), i.e. time series with business type A03.

#### **Appendix A.4.1.2 Scope of information for changes**

The information content in a schedule message accepted by the TSO shall not be reduced in the event of a change or cancellation. All TimeSeries already submitted to and accepted by the TSO shall be included in every additional schedule messages for the relevant day. However, these time series can be set to 0.

#### Exception:

This rule does not need to be applied for schedule messages that have not been accepted. If a schedule message is rejected by the TSO due to a TimeSeries with an unknown "In Party" or "Out Party" (or "in\_MarketParticipant.mRID" and "out\_MarketParticipant.mRID" in CIM format) (Message Fully Rejected in the ACK), this TimeSeries shall be completely removed from the file. In this case, setting it to zero is not sufficient.

#### **Appendix A.4.1.3 Cancelling time series**

If a times series has been reported and accepted by the TSO for a day and this needs to be cancelled, all values shall be changed to "0" and included in all subsequent schedule messages for the relevant day.

#### Appendix A.4.1.4 Schedule messages at international borders

The relevant bilateral regulations apply for schedule messages at international borders. For details see Appendix D.

Version:4.3 Page 83 of 107

#### **Appendix A.4.1.5 File naming convention**

A unique file name and subject pursuant to Appendix B are mandatory for sending schedules.

Responses by the German TSOs are essentially based on the conventions pursuant to Appendix B.

#### Appendix A.4.2 Indication of time series

The period of validity of a schedule shall be indicated in UTC time format.

Figure A-14 illustrates the provision of the UTC time for a calendar day in the different seasons (winter time, summer time as well as days with daylight saving).

The change winter/summer time takes place on the last Sunday in March.

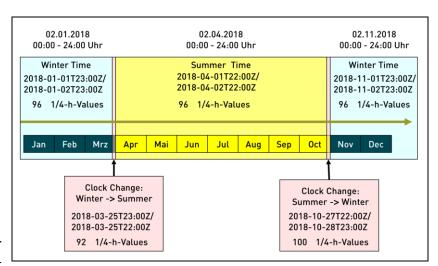


Figure A-14: Period of validity of a schedule in UTC time format

The change summer/winter time takes place on the last Sunday in October.

According to the decision of the EU Parliament of 03/26/2019, the clock change shall expire in 2021. The individual EU states have to inform the EU Commission by April 2020 about the time they wish to maintain permanently, i.e. winter or summer time.

At this point in time, the TSO refer to the corresponding regulations of the EU Commission and the authorities in Germany.

#### Appendix A.4.3 Versioning schedule messages and TimeSeries

The versioning of the schedule messages and the relevant time series shall take place in accordance with the following rules:

- a) Only whole numbers between 1 and 999 are permitted.
- Example Version Nr File Nr TimeSeries A TimeSeries B TimeSeries C First Version 01 Not extist 1 Change TimeSeries B 02 1 2 Not extist Change TimeSeries A 03 3 2 Not extist New TimeSeries C 04 2 3

Figure A-15: Example for the assignment of version numbers

- b) Leading zeros are prohibited
- c) The version number restarts from 1 for every schedule day.
- d) The Message Version [ESS 2.3] or revisionNumber [CIM] shall be incremented by at least 1 for every change.

Version:4.3 Page 84 of 107

The modified or new TimeSeries shall also be identified with this new number (also refer to Figure A-15).

Version:4.3 Page 85 of 107

# **Appendix B Naming conventions**

Schedule data is exchanged using electronic media.

The following principles apply for the naming conventions presented below:

- The naming conventions for the subject and file name are mandatory.
- The naming is intended to ensure the prompt, manual identification of the relevant file or email (rule: email subject = file name) in order to find the original file in case of problems.

#### **Appendix B.1 File name**

#### Appendix B.1.1 Schedule messages from BRPs

• BRP schedule message:

```
<YYYYMMDD> TPS <EIC-NAME-BALANCEGROUP> <EIC-NAME-TSO> <VVV>.XML
```

• BRP status request:

```
<YYYYMMDD> SRQ <EIC-NAME-BALANCEGROUP> <EIC-NAME-TSO>.XML
```

#### **Appendix B.1.2 TSO responses**

The file names of the responses are generated as follows by the TSOs:

Acknowledgement message to a BRP schedule message

```
<YYYYMMDD>_TPS_<EIC-NAME-BALANCEGROUP>_<EIC-NAME-TSO>_<VVV>_ACK_<YYYY-MM-DDTHH-MM-SSZ>.XML
```

Acknowledgement message to a BRP status request

```
<YYYYMMDD>_SRQ_<EIC-NAME-BALANCEGROUP>_<EIC-NAME-TSO>_ACK_<YYYY-MM-
DDTHH-MM-SSZ>.XML
```

Anomaly Report

```
<YYYYMMDD>_TPS_<EIC-NAME-BALANCEGROUP>_<EIC-NAME-TSO>_<VVV>_ANO_<YYYY-
MM-DDTHH-MM-SSZ>.XML
```

Confirmation Report

```
<YYYYMMDD>_TPS_<EIC-NAME-BALANCEGROUP>_<EIC-NAME-TSO>_<VVV>_CNF_<YYYY-MM-DDTHH-MM-SSZ>.XML
```

Version:4.3 Page 86 of 107

Placeholder	Meaning
<yyyymmdd></yyyymmdd>	Schedule validity date based on the actual calendar day.
<vvv></vvv>	Version of the schedule message. The version consists of 3 digits with leading zeroes.
	Time of creation of the ACK, anomaly or confirmation message.  The time stamp is used to distinguish between several ACK, anomaly (and, where applicable, also confirmation) messages for a schedule message.
<yyyy-mm-ddthh- MM-SSZ&gt;</yyyy-mm-ddthh- 	The format of the MessageDateandTime element from the ESS 2.3 data format or creationDateTime [CIM'] is used. In this case, "T" and "Z" are fixed letters, "T" is used as a separator between the date and time and "Z" refers to the use of UTC (coordinated universal time).
	In addition, the colons ":" are replaced by hyphens "-" as colons are not permitted in a file name.

Table B-1: TSO responses: Description of the elements

# **Appendix B.2 TimeSeries Identification**

The "TimeSeries ID" of an XML document shall be unique for all TimeSeries within the document.

The ESS Implementation Guide permits 35 alphanumeric characters at this point. (See [6] p. 44, chapter 4.4.1. or [8])

The German TSOs have no mandatory requirements for the TimeSeries ID in the BRP's schedule messages.

Version:4.3 Page 87 of 107

# Appendix C Connections to international scheduling areas

The connections between German TSOs and international TSOs are listed in Table C-1.

TSO	Foreign TSO
TransnetBW	RTE, APG, Swissgrid
Amprion	TenneT B.V., RTE, APG, swissgrid, CREOS, ELIA
TenneT	energinet.dk (West), TenneT B.V., APG, CEPS, Statnett, Svenska Kraftneät
50Hertz	PSE, CEPS, energinet.dk (East)

Table C-1: Connection points to foreign TSOs

The following provides a graphic overview of these connections:

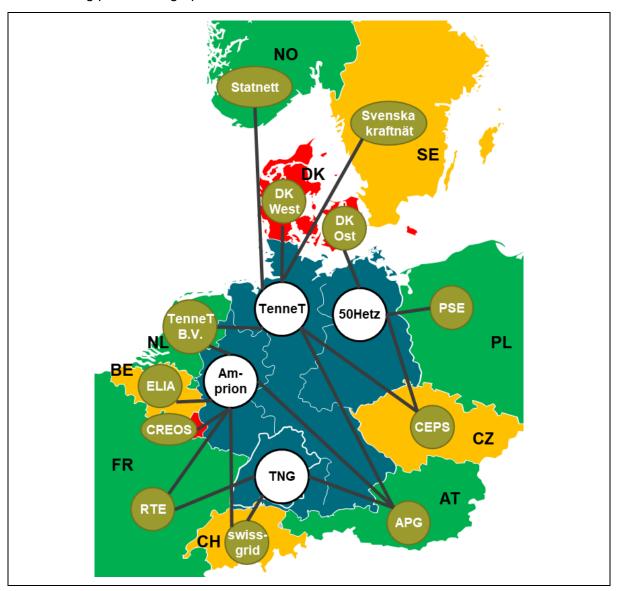


Figure C-1: Connections to international scheduling areas

Version:4.3 Page 88 of 107

# Appendix D Special features of schedule messages at international borders

Table D-1: Special features of schedule messages at international borders

Country	Туре	Time	Resolution/ Time grid	Special features/verifications	Permit- ted busi- ness types	Balance group model
	DayAhead	Gate Closure 2:30 PM		Matching rules: See chapter 3.3 in this document		
Within Germany (DE)	Continuous  15 min. to the 15-min. changeover with MW to 3 decimals  the modified value (GCT & COT) (0.001)		Matching rules: See chapter 3.3 in this document		"One" bal- ance group model	
	Day after schedule message	schedule or to the deadlines specified in the bal-		Matching rules: See chapter 3.3 in this document Transactions within scheduling areas only		
DE <> AT	Long Term	Long Term nominations not possible as only Financial Transmission Rights are used.	MW to 3 decimals (0.001)	Congestion present: Conditions, see the auction rules for this border	A03	"One" bal- ance group
	DayAhead	Gate Closure 2:30 PM	Fifteen minute in-			model
	IntraDay	Only implicitly via SIDC	terval			
DE <> BE	DayAhead  Gate Closure: d-1 14:30 Uhr, Only implicitly via NEMOs  MW to 3 (0.001)		MW to 3 decimals (0.001)	Congestion present: Conditions, see the auction rules for	A03	1:1
DE V DE	IntraDay	Only implicitly via XBID	Fifteen minute in- terval	this border	7.00	

Version:4.3 Page 89 of 107

Table D-1: Special features of schedule messages at international borders

Country	Туре	Time	Resolution/ Time grid	Special features/verifications	Permit- ted busi- ness types	Balance group model
DE <> CH	Long Term  DayAhead  IntraDay	Reservation message to auction coordinator TransnetBW Gate Closure d-1 8:15 AM Gate Closure 2:30 PM Continuous 45 min. to the 15-min. changeover with the modified value + 15 min. for capacity reservation → 60 min. lead time Start from D-1 6:00 PM	- MW to 3 decimals (0.001) Fifteen minute interval	Congestion present: Conditions, see the auction rules for this border	A06	"One" bal- ance group model
DE <> CZ	Long Term DayAhead IntraDay	Gate Closure: d-2 5:00 PM Gate Closure: d-1 2:30 PM Only implicitly via XBID	MW with no decimal places (0)  Hourly Intervals	Congestion present: Conditions, see the auction rules for this border	A03	N:M
DE <> DK East	Long Term  DayAhead IntraDay	Long Term nominations not possible as only Financial Tranmission Rights are used.  Gate Closure 2:30 PM Only implicitly via XBID	MW to 1 decimal (0.1)  Fifteen minute interval	Congestion present: Conditions, see the auction rules for this border CAI = by JAO CCT = A01	A03	1:1
	Long Term nominations not possible as only Financial Tranmission Rights are used.  MW to 1 decimal		Congestion present: Conditions, see the auction rules for			
DE <> DK West	E <> DK DayAhead Gate Closure 2:30 PM Fifteen minute in-	this border CAI = by JAO CCT = A01	A03	1:1		

Version:4.3 Page 90 of 107

Table D-1: Special features of schedule messages at international borders

Country	Туре	Time	Resolution/ Time grid	Special features/verifications	Permit- ted busi- ness types	Balance group model		
	Long Term	Long Term nominations not possible as only Financial Transmission Rights are used.		Congestion present:				
	DayAhead	DE: Gate Closure 2:30 PM		Conditions, see the auction rules for				
DE <> FR	IntraDay	Continuous via SIDC  45 min. to the hourly changeover with the modified value + 15 min. for capacity reservation → 60 min. lead time to the full hour	MW to 2 decimals (0.01)  30 minute intervals	(0.01) 30 minute inter-	(0.01) 30 minute inter-	this border CAI = EIC des BKV CCT = A05	A03	"One" bal- ance group model
	IntraDay (Balancing Market)	Continuous  15 min. to the hourly changeover with the modified value  + 15 min. for capacity reservation  → 30 min. lead time		Only at the request of RTE Congestion present: Conditions, see the auction rules for this border CAI = EIC des BKV CCT = A05				
	DayAhead	Gate Closure 2:30 PM	MW to 3 decimals			"One" bal-		
DE <> LU	IntraDay	Continuous 45 min. to the 15-min. changeover with the modified value Start from D-1 6:00 PM	(0.001) Fifteen minute in- terval		A06	ance group model		
DE <> NL	Long Term	Long Term nominations not possible as only Financial Tranmission Rights are used.	MW to 1 decimal (0.1)	Congestion present: Conditions, see the auction rules for this border	A06	"One" bal- ance group		
	DayAhead	Gate Closure 2:30 PM Only implicitly via SIDC	Hourly intervals	Without CCT and CAI		model		
	IntraDay	Only implicitly via SIDC	Tiodily intervals					

Version:4.3 Page 91 of 107

Table D-1: Special features of schedule messages at international borders

Country	Туре	Time	Resolution/ Time grid	Special features/verifications	Permit- ted busi- ness types	Balance group model
DE <> NO	DayAhead	Gate Closure: d-1 14:30 Uhr, only implicitly via participating NEMOs	MW to 1 decimal (0.1)	Congestion present: Conditions, see the auction rules for this border	A03	1:1
	IntraDay	only implicitly via participating NEMOs	Hourly intervals	CAI = by JAO CCT = A01		
	Long Term	Gate Closure: d-2 5:00 PM	MW with no decimal places (0)	Congression property		
DE <> PL	DayAhead	Gate Closure: d-1 1:30 PM	Fifteen minute in-	Congestion present: Conditions, see the auction rules for	A03	N:M
	IntraDay Only implicitly via XBID terval	this border				
DE <> SE	DayAhead	Gate Closure: d-1 14:30 Uhr, only through shareholders at Baltic Cable	MW to 1 decimal (0.1)	Congestion present: Conditions, see the auction rules for	A06	1:1
	IntraDay	only through shareholders in Baltic Cable	Hourly intervals	this border		

Version:4.3 Page 92 of 107

# Appendix E Schedule processing at auctioned borders

The harmonised long-term auction rules for western and southern Europe (Rules for Capacity Allocation by Explicit Auctions within Central West Europe Region (CWE), Central South Region (CSE) and Switzerland), which entered into force on 01/01/2012, no longer provide a description of the schedule process at these borders.

The processing at the Germany/Belgium, Germany/France, Germany/Dutch, Germany/Austria and Germany/Switzerland borders will described in this chapter.

For all other borders, the rules published on the relevant TSO homepages apply.

### Appendix E.1 Schedule processing at the German/Belgium border

An explicit daily auction only exists as a fallback solution for the DE-BE border in case of decoupling of the implicit auction (price-coupling).

In this case, the BRP can purchase additional capacity rights for the relevant day as part of the shadow auction. There will be no separate capacity allocation. In this special case the reservation of daily capacity will be performed as schedule nomination to the TSOs Amprion and Elia.

Schedule values that exceed the value range are reduced to the limit value.

In case of discrepancies between the nomination values that exist on the German and Belgium side, the nomination values are set to the minimum value in the relevant hours by Amprion and Elia. The BRP receives information on the matching of its nomination in the TSO's responses (ANO report, iCNF report).

1:1 nomination is requested, Business-Type A03 has to be used with CAI = EIC of nomination BRP and CCT = A05.

Version: 4.3 Page 93 of 107

#### Appendix E.2 Schedule processing at the German/French border

Amprion GmbH coordinates the German-French border for Germany.

Since 1.1.2020 Long-term reservation is not possible as the process is executed via Financial Transmission Rights.

An explicit daily auction only exists as a fallback solution for the DE-FR border in case of a CWE decoupling. In this case, the BRP can purchase additional capacity rights for the relevant day as part of the shadow auction. The BRP has to nominate allocated capacity explicitly to Amprion and/or TransnetBW on German side and RTE on French side.

Schedule values that exceed the value range are reduced to the limit value.

In case of discrepancies between the nomination values that exist on the German and French side in one direction, the values of the TSO from whose scheduling area the power is exported apply. If the value range permits nominations in different directions and the BRP has submitted nominations in both directions on both sides of the border, the nomination values are set to zero in the relevant hours by the two affected TSOs (Amprion/RTE or TransnetBW/RTE). The BRP receives information on the matching of its nomination in the TSO's responses (ANO report, iCNF report).

1:1 nomination is requested, Business-Type A03 has to be used. The CAI has to be the EIC of the nominated BRP and the CCT has to be "A05".

Version: 4.3 Page 94 of 107

#### Appendix E.3 Schedule processing at the German/Dutch border

Since 1.1.2020 Long-term reservation is not possible as the process is executed via Financial Transmission Rights.

An explicit daily auction (shadow auction) only takes place for the DE-NL as a fallback solution in case of a decoupling of the implicit auction. The following steps only exist in case of a shadow auction. As part of the shadow auction, the BRP can purchase additional capacity rights for the relevant day.

- (1) In case of a shadow auction, TenneT Netherlands receives the shadow auction rights purchased by the BRP for the Dutch/German border from JAO.
- (2) The BRP has to nominate allocated capacity explicitly on both sides of the border.

Version: 4.3 Page 95 of 107

#### Appendix E.4 Schedule processing at the German/Austria border

APG coordinates the German-Austria border.

Long-term reservation is not possible. Long-term rights will be replaced by Financial Transmission Rights.

An explicit daily auction only exists as a fallback solution for the DE-AT border in case of a CWE decoupling. In this case, the BRP can purchase additional capacity rights for the relevant day as part of the shadow auction. The BRP has to nominate allocated capacity explicitly to Amprion, TenneT TSO and/or TransnetBW on German side and APG on Austria side.

Schedule values that exceed the value range are reduced to the limit value.

In case of discrepancies between the nomination values that exist on the German and Austria side in one direction, the minimum values will apply.

The BRP receives information on the matching of its nomination in the TSO's responses (ANO report, iCNF report).

1:1 nomination is requested, Business-Type A03 has to be used. The CAI has to be the EIC of the nominated BRP and the CCT has to be "A05".

Version: 4.3 Page 96 of 107

#### Appendix E.5 Schedule processing at the German/Swiss boarder

The schedule processing at the auctioned Germany/Switzerland border is based on the process model for data exchange between auction participants, Joint Auction Office, TransnetBW and the auction partners, which is illustrated in the following overview:

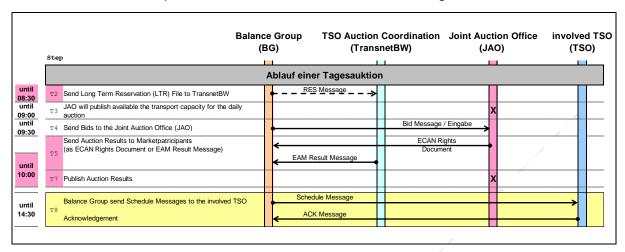


Figure E-1: Sequential data exchange process for a daily auction

#### T 2 Reservation message

In the event that an auction participant wants to use their transport capacity shares purchased as part of the annual and/or monthly auction, it shall register their use with TransnetBW prior to the start of the daily auction in the form of a reservation message. Unused shares of available transport capacity from the annual and/or monthly auction are transferred to the daily auction where it increases the available transport capacity. An acknowledgement message in accordance with [6] is provided as confirmation of receipt.

#### T 3 Publication of the transport capacity available for the daily auction

The auction coordinator determines the transport capacity available for the daily auction in consideration of the reservation messages (T2). The transport capacity available for the daily auction will published on the auction house's website.

#### T 4 Bidding

The bids for the available transport capacity as part of the daily auction are transmitted to the auction house. During the daily auction, bidding takes place per scheduling area border. Bidding is limited by the closure of the bid defined in section 3.2 of the daily auction rules.

#### T 5 Communication of the auction result to the auction participants

After the end of the auction, every auction participant receives a list of the share of the available transport capacity that they purchased at auction from the auction house. In addition, every auction participant receives a list of the limit values (lower and upper) that it shall comply with during schedule messaging from the auction house.

Version: 4.3 Page 97 of 107

The information on the limit values to be complied with is provided per scheduling area border. The message may either be transferred as part of a result message or as an ECAN rights document.

The result message or ECAN rights document generally contains the following information:

- The lower limit value (Capacity Min), which shall be complied with in the schedule message by the relevant auction partner (one time series per scheduling area border),
- The upper limit value (Capacity Max), which shall not be exceeded in the schedule message by the relevant auction partner (one time series per scheduling area border),

Only one time series with the lower and upper limit value exists per scheduling area border.

After the completion of the auction, the Capacity Contract Type and Capacity Agreement Identification fields in the lower and upper limit value time series are used to transmit the values to be entered in the relevant fields for the schedule message for swissgrid in the ESS Schedule Message using business type A03 "External Trade Explicit Capacity".

In the event that an auction participant only wants to utilise its transport capacities purchased in the annual and/or monthly auction, it shall submit a reservation message according to (T2) prior to the start of the daily auction. In this case, the submission of additional bids for the daily auctions is not necessary.

#### T 7 Publication of the result of the auction

The auction house publishes the results of the auction as well as the bids by the auction participants on the Internet in anonymised form.

#### T 8 Auction participant schedule message to the auction partners

The auction participants register their schedules with the auction partners in compliance with the applicable schedule management.

#### Matching rule for the day-ahead process

Schedule messages shall comply with the lower limit value (Capacity Min) and upper limit value (Capacity Max) determined in the auction.

If differences are identified after the expiration of the cut-off time, the relevant schedule is adapted to the limit values determined in the auction. Specifically, this means:

- The schedule does not meet the lower limit value (Capacity Min): In this case, the schedule value is increased to the lower limit value.
- The schedule does not meet the upper limit value (Capacity Max): In this case, the schedule value is reduced to the upper limit value.

Version: 4.3 Page 98 of 107

At the start of the intraday process, the lower and upper limit value determined in the auction is set to the value in the schedule message in order to release the unused capacities in the day-ahead for the intraday process.

#### Matching rule for the intraday process

Schedule messages shall comply with the lower and upper limit values determined in the intraday capacity allocation. In the intraday process, the lower limit value is always equal to the upper limit value.

If differences are identified after the expiration of the cut-off time, the relevant schedule is adapted to the limit values determined in the intraday capacity allocation. Specifically, this means:

- The schedule does not meet the lower limit value (Capacity Min): In this case, the schedule value is increased to the lower limit value.
- The schedule does not meet the upper limit value (Capacity Max): In this case, the schedule value is reduced to the upper limit value.

Version: 4.3 Page 99 of 107

## Appendix F Basic structure of the ESS data format

The following describes the basic structure of an ESS Schedule Message in version 2.3 based on an example.

#### **Example:**

The ATOZ BRP delivers 100.123 MW from the TransnetBW scheduling area to the Amprion scheduling area on 23/02/2018 from 12:00 AM to 12:00 AM.

An ESS Schedule Message (see Figure F-1) consists of the elements:

- · Message Header
- TimeSeries Header
- Period Level
- Interval Level

The Message Header corresponds to an address area of an email or letter, e.g. for a delivery note. This is where the sender and receiver, among others, are mentioned as well as a unique name for the message.

The TimeSeries Header corresponds to a list of the "delivered" objects.

The period and the interval level correspond to the delivered quantities.

Figure F-1 shows the details of the schedule message's message header.

The entries in the yellow area correspond to the information from the above example.

The ATOZ BRP (sender ID) sends a schedule message (message type) for the date 23/02/2018 (schedule time interval) to the receiver TransnetBW (receiver ID).

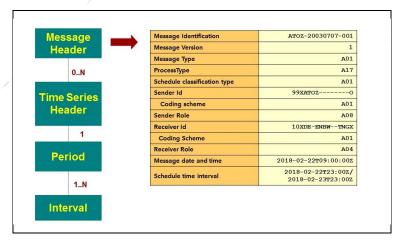


Figure F-1: ESS schedule message: "Message Header"

A unique name for the message and the time series exists in the area of the message header and the TimeSeries header.

This is the "Message Identification" and the "TimeSeries Identification" respectively. Further information is provided in Appendix B.

If the "delivery note" example is continued, the message identification can be equated to an invoice number and the TimeSeries identification to an order number of an item.

Version: 4.3 Page 100 of 107

Figure F-2 shows the TimeSeries Header, the "header" of a schedule transaction.

This defines from where and to where a certain type of transaction is executed.

The elements with the <Empty> identification shall not be listed in the message, as an empty element represents an infringement of the schema.

The entries in the yellow area correspond to the information from the above example.

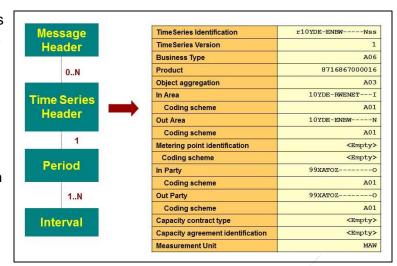


Figure F-2: ESS schedule message: "TimeSeries Header"

The ATOZ BRP submits an external schedule (business type A06). The energy is delivered from the TransnetBW scheduling area (Out Area) to the Amprion scheduling area (In Area).

The period level (see Figure F-3) contains the period for which the schedule is to be valid (time interval) and the resolution that is used.

The entries in the yellow area correspond to the information from the above example.

The schedule is intended for the day of the 23/02/2018 (time interval) and fifteen-minute values are provided (resolution).

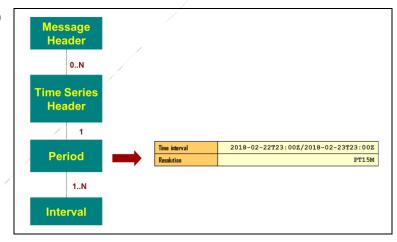


Figure F-3: ESS schedule message: "Period Level"

The interval level (see Figure F-4) contains the quantities to be delivered.

A position (Pos) and quantity (Qty) are indicated for every value.

The entries in the yellow area correspond to the information from the above example.

The schedule is intended for a "normal" day. Based on the resolution from the period level it can be determined that 96 entries are expected.

The quantity (Qty) amounts to 100.123 MW for the entire day.

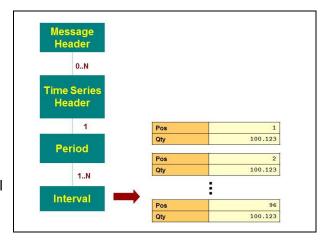


Figure F-4: ESS schedule message: "Interval Level"

Version: 4.3 Page 101 of 107

# Appendix G Responses in the acknowledgement report

When a schedule message is received it passes a series of checks. The result of these checks is returned via an acknowledgement report.

The first step is comprised of the "formal" checks. These include checks on the layout of the file or compliance with certain rules, such as the versioning. These formal checks also include all the checks or check possibilities for which no data of corresponding balance groups or TSOs are required.

# Appendix G.1 List of responses in the Acknowledgement Report of a Schedule Message

The following table offers an overview of the checks currently implemented. The table is not necessarily complete.

Tabelle G-1: List checks for responses in the Acknowledgement Report of a Schedule Message

	ReasonCodes in the Acknowledgement Report					
Description of the check	Message	TimeS eries	Inter- val	Reason Text/ Comment		
Technischer ACK						
Errors in the XML Struktur of a Status Request (Only for a CIM Status Request)	A02 + A94					
Message Level						
Registration of the schedule in the correct scheduling area (Receiver ID pursuant to EIC code)	A02 + A53					
Monitoring of the time of receipt	A02 + A57			Schedule not accepted due to transgression		
Sender's balance group name (Sender ID pursuant to the EIC code)	A02 + A05					
Schedule Time Interval: UTC format	A02 + A04					
Check the message ID and version	A02 + A51					
If all information is available (imbalance of the schedule file)	A01 + A03 + A54			Differences do not lead to a rejection		
Energy quantity declaration of the balancing contract for electricity exceeded	A01 + A59			Exceeding one of the values declared in Appendix 1.1; according to the BK agreement, these can lead to rejection. The Reason Text indicates the nature of the exceedance.		
Fault tolerant schedule assumption see chapter (3.4.2.2.3)	A01 + A03	A57 + A21	A42			
Schedule rejection due to the exceeding of declaration values	A02 + A59		A59	Exceeding one of the values declared in Appendix 1.1; according to the BK agreement, these can lead to rejection.		

Version: 4.3 Page 102 of 107

Tabelle G-1: List checks for responses in the Acknowledgement Report of a Schedule Message

	ReasonCodes in the Acknowledgement Report					
Description of the check	Message	TimeS eries	Inter- val	Reason Text/ Comment		
				The Reason Text indicates the nature of the exceedance		
<u>ScheduleTimeSeries</u>						
General Checks						
Balance group EIC code	A02 + A03	A05 A22		A05: Incorrect balance group name  A22: Balance group's balancing contract for electricity not (yet) valid		
Scheduling area name pursuant to EIC code	A02 + A03	A23	,			
Time series not netted in the delivery and consumption direction	A02 + A03	A56	A56			
Registered TimeSeries are missing in the new version	A02 + A03	A52	<u> </u>			
Check the Schedule TimeSeries ID and Version	A02 + A03	A55				
Measurement Unit	A02 + A03	A59		"MWH" expected		
Schedule account correct (schedule header wi	thout date)					
a) External schedule Business Type A06						
1. In Area <> Out Area	A02 + A03	A22		In Area <> Out Area expected		
One of the areas shall be equivalent to the Receiver ID	A02 + A03	A22		One Area = Receiver (Area) expected		
3. In Party = Out Party = Sender	A02 + A03	A23		In Party = Out Party = Sender or Subject Party expected		
4. Prohibited 1:N or N:N registration	A02 + A03	A58				
5. Prohibited international registration	A02 + A03	A23				
<ol> <li>Prohibited using of Capacity Contract         Type and Capacity Agreement Identification     </li> </ol>	A02 + A03	A59		Using of Capacity Contract Type and / or Capacity Agreement Identification prohibited		
b) External schedule Business Type A03		1	1			
1. In Area <> Out Area	A02 + A03	A22		In Area <> Out Area expected		
One of the areas shall be equivalent to the Receiver ID	A02 + A03	A22		One Area = Receiver (Area) expected		
3. In Party = Out Party = Sender	A02 + A03	A23		In Party = Out Party = Sender or Subject Party expected		
4. Prohibited 1:N or N:N registration	A02 + A03	A58				
	1	1		1		

Version: 4.3 Page 103 of 107

Tabelle G-1: List checks for responses in the Acknowledgement Report of a Schedule Message

		ReasonCodes in the Acknowledgement Report					
Des	scription of the check	Message	TimeS eries	Inter- val	Reason Text/ Comment		
	5. Prohibited international registration	A02 + A03	A23				
	Capacity Contract Type and Capacity     Agreement Identification missing	A02 + A03	A69		Capacity Contract Type und / oder Capacity Agreement Identification expected		
c)	Internal schedules Business Type A02				,		
	In Area = Out Area = own scheduling area	A02 + A03	A22		In Area = Out Area = Receiver (Area) expected		
	2. In Party <> Out Party	A02 + A03	A23		In Party <> Out Party expected		
	One party shall be equivalent to the sender	A02 + A03	A23		One Party = Sender or Subject Party expected		
d)	Production schedule: Business Type A01						
	In Area = own scheduling area	A02 + A03	A22		In Area = Receiver (Area) expected		
	If Out Area indicated:     In Area = Out Area = own scheduling area	A02 + A03	A22		In Area = Out Area = Receiver (Area) expected		
	3. In Party = Sender	A02 + A03	A23		In Party = Sender or Subject Party expected		
	4. If Out Party indicated: Out Party = 11XFC-PRODE	A02 + A03	A23		Out Party = 11XFC-PROD E expected		
	/						
	<ol> <li>Declaration of the energy quantities in the balancing contract for electricity exceeded</li> </ol>	A01 + A03	A10		Transgression of the declared FC-Prod value; Transgressions do not lead to a rejection		
e)	Consumption schedule: Business Type A04		<u> </u>				
	Out Area = own scheduling area	A02 + A03	A22		Out Area = Receiver (Area) expected		
	If In Area indicated:     In Area = Out Area = own scheduling area	A02 + A03	A22		In Area = Out Area = Receiver (Area) expected		
	3. Out Party = Sender	A02 + A03	A23		Out Party = Sender or Subject Party expected		
	If In Party indicated:     In Party 11XFC-CONS0	A02 + A03	A23		In Party 11XFC-CONS0 expected		
	5.		1				
	Declaration of the energy quantities in the balancing contract for electricity exceeded	A01 + A03	A10		Transgression of the declared FC-CONS value;		

Version: 4.3 Page 104 of 107

Tabelle G-1: List checks for responses in the Acknowledgement Report of a Schedule Message

	ReasonCodes in the Acknowledgement Report					
Description of the check	Message	TimeS eries	Inter- val	Reason Text/ Comment		
				Transgressions do not lead to a rejection		
f) Forecast Redispatch Business Type A85						
In Area = Out Area = own scheduling area	A02 + A03	A22		In Area = Out Area = Receiver (Area) expected		
2. In Party <> Out Party	A02 + A03	A23		In Party <> Out Party ex-		
One party shall be equivalent to the sender	A02 + A03	A23		One Party = Sender or Subject Party expected		
g) Schedule columns present multiple times	A02 + A03	A55		/		
Versioning			/			
Values were changed for the same version number	A02 + A03	A50	A50			
Version number < version number of available TimeSeries	A02 + A03	A50				
Invalid version number, e.g. "0" or greater as the Message ID	A02 + A03	A50				
New TimeSeries with an invalid version number was added	A02 + A03	A50				
Period /				1		
Period Time Interval (UTC format)	A02 + A03			shall coincide with the Sched- ule Time Interval		
Resolution: Only "PT15M" is accepted	A02 + A03	A49	A49	"PT15M" is expected		
<u>Interval</u>	I			1		
Period (Interval.Pos)						
a. Every position shall occur once.	A02	A49	A49			
b. Number of values (periods)		1		<u>I</u>		
Winter/summer time change     (92 values expected)	A02	A49	A49	92 periods expected		
Summer/winter time change (100 values expected)	A02	A49	A49	100 periods expected		
3. Other days (96 periods expected)	A02	A49	A49	96 periods expected		
Value verification (Interval.Qty)		_1	<u> </u>	1		
a. Value is not a number (Format Real)	A02	A42	A42			
b. Negative numbers	A02	A46	A46			
c. More than 3 decimal points	A02	A42	A42			
<ul> <li>d. Declaration of the energy quantities in the balancing contract for electricity exceeded</li> </ul>	A01		A10	Transgression of the declared FC-PROD or FC-CONS		

Version: 4.3 Page 105 of 107

Tabelle G-1: List checks for responses in the Acknowledgement Report of a Schedule Message

	ReasonCodes in the Acknowledgement Report				
Description of the check	Message	TimeS eries	Inter- val	Reason Text/ Comment	
				value; Transgressions do not lead to a rejection	

# Appendix G.2 List of responses in the Acknowledgement Report of Status-Request

The following table offers an overview of the checks currently implemented. The table is not necessarily complete.

Tabelle G-2: List of checks for responses in the Acknowledgement Report of Status-Request

Description of the check	ReasonCod port	es in theAcknowledgement-Re-
Secondition of the officer	Message	Reason Text / Remarks
Technischer ACK		
Errors in the XML Struktur of a Status Request	A02 + A94	
(Only for a CIM Status Request)	/	
Message Level		
Status Request isend tot e correct scheduning area	A02 + A53	
(Receiver ID gem. EIC-Code)		
Sender's balance group name	A02 + A22	
(Sender ID pursuant to the EIC code)		
Wrong Role Attribut	A02 + A78	
Schedule Time Interval: UTC-Format	A02 + A04	
Attribut Level		
Allgemeine Prüfungen		
Expected Attribut missing	A02 + A69	A 69: Reason Text: Name of the
		missing Attribute
Sender's balance group name	A02 + A22	
(Sender ID pursuant to the EIC code)		
Wrong Role Attribut	A02 + A78	
Schedule Time Interval: UTC-Format	A02 + A04	

Version: 4.3 Page 106 of 107

# Appendix H Permitted business types within the scope of the market model

Table H-1 lists the business types for the schedule process that are permitted in the German market model.

Business Type	Description
A01	Production (forecast) in a scheduling area (chapter 3.2.2.1)
A02	Transactions within a scheduling area (chapter 3.2)
A03	External time series using capacity rights (capacity contract type and capacity agreement identification) The formal checks (see chapter 4.2.3.1) check whether the Capacity Contract Type and Capacity Agreement Identification elements are present. If not, the relevant schedule message marked as incorrect and rejected (chapter 3.1).
A04	Consumption (forecast) in a scheduling area (chapter 3.2.2.2)
A06	External time series without using capacity rights.  The Capacity Contract Type and Capacity Agreement Identification elements shall not be indicated in this case.  If the elements are indicated despite this, the relevant schedule message is marked as incorrect and rejected. (chapter 3.1).
A85	Forecast Redispatch in a scheduling area (chapter 3.2.2.3)

Table H-1: Permitted Business Type

Version: 4.3 Page 107 of 107